GOVERNMENT OF INDIA MINISTRY OF FINANCE, DEPARTMENT OF EXPENDITURE O/O CONTROLLER GENERAL OF ACCOUNTS, GIFMIS – PFMS

Mahalekha Niyantrak Bhawan GPO Complex, Block E, INA Colony, New Delhi

File No. I-104001/2/2022-ITD-CGA

OFFICE MEMORANDUM

Sub: User Manual on TSA/TSA Hybrid Reports

The undersigned is directed to refer to the OM No. 3/(06)/PFMS/2023 dated 21-05-2024 of the Department of Expenditure, Ministry of Finance containing the Master Circular for CNA Model outlining the procedure for release of funds under Central Sector Schemes and to forward the User Manuals on Reports for monitoring of funds disbursed under TSA and TSA Hybrid Module.

- 2. The aforementioned Reports User Manuals are designed to help Ministry/Department/Agency users track assignments (issued or transferred), expenditures (incurred), and drawing limits (allocated) for their respective schemes. This will support effective oversight for all stakeholders and users at different organizational and hierarchical levels.
- 3. Therefore, it is requested that the enclosed user manuals be circulated extensively to all PDs/DDOs/PAOs/Pr.AOs and Agency Users.

This is issued with the approval of the competent authority.

(Anupam Raj)

Date: 03/03/2025

Dy. Controller General of Accounts

Encl: As above.

To:

All Pr. CCAs/CCAs/CAS with independent charge with a request to get the OM circulated to Program Divisions and all concerned Agencies.

Copy to:

Sr.AO (GIFMIS) to upload a copy on CGA's website

Public Financial Management System

(PFMS)

Reports Manual

of

TSA Module

February 2025

Table of Contents

1.	. Executive Summary	4
2.	. Abbreviations	5
3.	. Definitions	6
4.	. Introduction - TSA Module	7
5.	. TSA 01- Track Your TSA Transaction Report	8
	Input Screen	8
	Output Screen	9
	Report Parameter	9
	Parameter Description	9
6.	. TSA 02- Expenditure Detail Report	11
	Input Screen	11
	Output Screen	12
	Report Parameter	12
	Parameter Description	13
	Drill 1- Output Screen	14
4.	. TSA 03- Institute-wise Summarized Assignment Detail Report	15
	Input Screen	15
	Output Screen	16
	Report Parameter	16
	Parameter Description	17
5.	. TSA 04- Assignment Tracking Report	18
	Input Screen	18
	Output Screen	19
	Report Parameter	19
	Parameter Description	19
6.	. TSA 05- Summarized Assignment Detail	21
	Input Screen	21
	Output Screen	22
	Report Parameter	22
	Parameter Description	22
	Drill 1- Output Screen	24
7.	. TSA 07- Transfer Detail Report	25
	Input Screen	25

	Output Screen	26
	Report Parameter	26
	Parameter Description	27
8.	TSA 08 - TSA Expenditure Rejected/ Cancelled/ Reversal Report	28
	Input Screen	28
	Output Screen	29
	Report Parameter	29
	Parameter Description	29
	Drill 1- Screen Output	30
9.	TSA 09- DSC Batch Report Status	32
	Input Screen	32
	Output Screen	33
	Report Parameter	34
	Parameter Description	34
	Drill 1- Screen Output	34
	Drill 1- Column Header Details	35
	Drill -1 Parameter Description	35
	Drill 2- Screen Output	36
10	. TSA 10 - Scheme Type Wise Status Summary Report	37
	Input Screen	37
	Output Screen	38
	Report Parameter	38
	Parameter Description	38
	Drill 1.1 - Screen Output	39
	Drill 1.2 - Screen Output	40

1. Executive Summary

This report manual is designed to serve as a comprehensive guide for all stakeholders, including Program Directors (PD), Agency Admin, Data Approver (DA), and Data Operator (DO), involved with the TSA module. The primary objective of this document is to facilitate a clear understanding of the various reports available within the module and their practical applications for end users. By providing detailed insights into each report, this manual aims to enhance the efficiency and effectiveness of data management and decision-making processes.

The TSA module encompasses nine distinct reports, each tailored to meet specific informational needs and operational requirements. These reports include the Track Transaction Report, Expenditure Detail Report, Institute Wise Summarized Assignment Detail Report, Assignment Tracking report, Summarized Assignment Detail Report, Transfer Detail Report, Expenditure Rejected/Cancelled/Reversal Report, DSC Batch Status Report and Scheme Type Wise Status Summary Report. Each report is meticulously designed to provide valuable data that supports various administrative and analytical functions, ensuring that stakeholders can access and utilize the information they need to perform their roles effectively.

In summary, this manual not only outlines the structure and content of each report but also highlights their utility in facilitating informed decision-making and efficient resource management. By leveraging the insights provided in these reports, stakeholders can achieve a higher level of operational excellence and contribute to the overall success of the TSA module. This document serves as an essential tool for maximizing the potential of the available data and ensuring that all users can navigate and interpret the reports with ease.

2. Abbreviations

Abbreviations				
PD	Programme Division			
DDO	Drawing and Disbursing officer			
SA	Savings Accounts			
TSA	Treasury Single Account			
Government SAs	Government Sub-Agencies			
IAs	Implementing Agencies			
AB	Autonomous Body			
CFI	Consolidated Fund of India			
CGA	A Controller General of Accounts			
CNA	Central Nodal Agency			
DoE	Department of Expenditure			
DSC	Digital Signature Certificate			
GFR General Financial Rules				
PAO	Pay & Accounts Officer			
PFMS	Public Finance Management System			
RBI	Reserve Bank of India			

3. Definitions

	Definitions/Description
Treasury Single Account (TSA)	Treasury Single Account System is to facilitate Just in Time
	release of scheme funds to implementing agencies of various
	Other Central Expenditure schemes (TSA-AB) and Central
	Sector Schemes (CNA Model 1) vide DoE O.M dated
	09.03.2022. All implementing agencies under TSA system, has
	to open a TSA Assignment account in RBI
Central Nodal Agency (CNA)	ABs to open bank account in RBI for receiving Assignment
	from Ministry and issuing sub-assignments to their sub ABs.
	(GBA Section in O/o CGA & concerned Pr.CCA/ CCA/ CA
	(IC) will facilitate opening of bank account at RBI. ABs to
	complete formalities for enrolling/registering themselves in
	PFMS.
Funding Agency	Funding agencies are Government agencies with RBI-TSA
	bank Account. The funding agency can be at level 1 or at level
	2 of scheme hierarchy, as per the nature of scheme and nature
	of Agencies implementing the scheme. Funding agencies
	disburse funds to lower level - agencies Just-in-time as and
	when demand files are sent to Funding agency.
Government Sub-Agencies	2nd level Government Agencies involved in the
	implementation of TSA Schemes will be designated as
	Government SAs.

4. Introduction - TSA Module

The Treasury Single Account (TSA) is a financial management system designed to consolidate government cash resources into a single account, thereby improving the efficiency and transparency of public financial management. This system allows all government revenues and expenditures to be processed through one primary account, typically held at the central bank, which helps minimize borrowing costs and enhances fiscal oversight. Following reports have been developed in PFMS for TSA module.

S. No	Report No.	Report Name	Report Description
1	TSA-01	Track Your TSA Transaction Report	This report provides the details of transaction after providing Credit/Debit Transaction ID.
2	TSA-02	Expenditure Detail Report	This report provides the details of each expenditure done across different ministries and respective schemes and PAO.
3	TSA-03	Institute-wise Summarized Assignment Detail	This report provides detailed summary of expenditure done institute/ agency wise. Report can be used to track assignment limit given to CNA and balance remaining at each agency.
4	TSA-04	Assignment Tracking Report	This report provides assignment issued wise details by using Credit/Debit Transaction ID.
5	TSA-05	Summarized Assignment Report	This report provides the detailed summary of all the assignment issued by different ministries and respective schemes and PAOs.
6	TSA-07 Transfer Details Report		This report provides the details of all the Transfers along with Letters/Sanctions issued w.r.t Assignment Sanction No.
7	TSA-08	Track Your TSA Expenditure Rejected/ Cancelled/ Reversal Report	This report provides the list of details of Expenditures which have been rejected or cancelled or re issued
8	TSA-09	DSC Batch Status Report	This report provides the status for DSC (Digital Signatory configuration) batch generated
9	TSA-10	Scheme Type Wise Status Summary	This report provides the comprehensive summary of the expenditures scheme type wise.

5. TSA 01- Track Your TSA Transaction Report

This report is intended to show the current status of credit and debit details of the expenditure under process. The report helps the user to track the changes happening to the transaction at various levels after its initiation. Furthermore, the user can view the Assignment statement details related to respective transaction. The report can be loaded by financial year, Credit/Debit Transaction ID and Figures In. This report is applicable only for the Schemes which are marked as TSA under Mode

User will follow the path: TSA > TSA 01 - Track Your TSA Transaction Report. The report format and other details are given below:

S. No.	Parameter	Description
1	Report Title	TSA 01 - Track Your TSA Transaction Report
2	Intended Audience	Ministry / Department of Expenditure / Agency users
3	Purpose/ Objective	To Show the Status Details for a TSA Transaction
4	Filters	This report can be filtered by Financial Year, Transaction Type,
		Transaction Id, Figures in.

Input Screen



Figure 1: TSA 01 – Track Your TSA Transaction Input Parameter Screen

S. No.	Input Parameters	Description
1	Financial Year	The Financial Year for which information is sought.
2	Transaction Type	The Transaction Type (Debit/Credit) for which information is sought.
3	Transaction ID	Transaction Reference Number/ID for which status is being sought. It's an alphanumeric 13-digit number starting with "C".
4	Figures In	Figures can be Actuals, Thousands, Lakhs and Crores.

Table 1: TSA 01 – Track Your TSA Transaction Input Parameter Description

Financial Year : 2024-2025						PFMS TransactionId (EAT) :			C012553	C012553139954 (Debit)					
Source Agency :								` '				Transfer			
Ministry :				007-HIGHER EDU	ATION			1							
PAO:				011751-PAO (Sec	ndary Education	& Higher E	ducation	DDO:			211762-	SR.A.O,GRANTS	-IN-AID,		
DEBIT D	ETAILS														
Paym Stat		DSC Status	DSC Us	serFirst DSC D	ate Ack Date	Ack E	rror Reas		(Not Debi	: Amount	Debit Status	Debit Date	# Credit Success	# Cre	
Approve	ed Dig	gitalSignator ast	1	01-02-20	25 01-02-2025 12:50:57			•		29,000.00 S	uccess	01-02-2025	1	0	0
Assignm	nent / Acco	ount Stateme	ent Details	;											
Assignment Date Assignment Sanction Number			Funds Authority Account Statement Reconcile Status				tatus								
31-Jan-2025 61-2/2024-CU-Budget		AutoRecvCentralJob -													
CREDIT	DETAILS		'												
S.No.	Letter/Sa	anction Co	omponent	Vendor Name	Vendor	Cred	dit Id	Credit Status	Credit Failur	e Credit Da	ite DI	N/RN File	UTR No		Amount Debited
														Total :	4,529,000.00
1	37-1/2024	I(DC)(S)		Gargi College	10671301030	C012553	140017	S		01-02-20	25 LENMRV6	5PFMSSCM0000			4,529,000.00

Figure 2: TSA 01 – Track Your TSA Transaction Output Parameters

Report Parameter

S. No.	Headers	Description		
1	Financial Year	The financial year during which the transaction occurred.		
2	PFMS TransactionId	Transaction Reference Number/ID for which status report is generated.		
	(EAT)			
3	Module	The mechanism type of the transaction		
4 Ministry		Name of the Ministry having ownership of the scheme		
5	Source Agency	Funding Agency related to the respective tranaction		
6	PAO	The Pay and Accounts Office with PAO Code for this scheme		
7	DDO	Drawing and Disbursing Officer under this scheme		

Column No.	Output Parameter	Description					
	Debit Details						
1	Payment Status	Current Status of the transaction (Approved, Pending) at DA level before application of DSC					
2	DSC Status	Status of DSC– DSC XML Batch Generated/Digital Signatory Last.					
3	DSC UserFirst/UserLast	Who has applied DSC					
4	DSC Date	Date of the DSC					
5	Ack Date	Date on which Acknowledgement received from RBI					
6	Ack Error	If the negative acknowledgment is received, then it shows the error reason as received from the bank					
7	NPB (Not Payable)	The Date before that payment cannot be made (In case of Salary disbursement)					

8	Debit Amount	The debit amount i.e. net amount of the voucher
9	Debit Status	Shows the Debit as Success/Failure/Pending. Pending shows that bank has not shared the updated status with PFMS.
10	Debit Date	Date on which amount is debited by the bank from CNA account
11	Credit Success	Count Number of successful credit transaction
12	Credit Pending	Number of pending credit transaction
13	Credit Failed	Number of failed credit transaction
		Assignment Details
1	Assignment Date	The date on which the Assignment issued
2	Assignment Sanction Number	Sanction Number against which assignment issued
3	Funds Authority	Message Received from PFMS
4	Account Statement Reconcile Status	Status received post reconciliation from RBI and Ledger Posting
		Credit Details
1	Letter/Sanction	Official Letter/ Order Designating total amount sanctioned by the Authority for this Scheme
2	Component	Component Code of the Scheme
3	Vendor Name	Name of the Vendor whom payment is being made
4	Vendor	Account Number of the vendor
5	Credit Id	System generated Credit transaction Id shared by bank
6	Credit Status	Shows the Credit as Success.
7	Credit Pending	Pending shows that bank has not shared the updated status with PFMS.
8	Credit Failure	Shows the Credit as Failure
9	Credit Date	Date on which amount is credit by the bank to vendor account
10	DN/RN File	Name of Debit Notification/Return Notification file
11	UTR Number	Displays the UTR number generated by banks
12	Amount Debited	Displays the transaction amount

6. TSA 02- Expenditure Detail Report

This report shows the Expenditure Details report for particular transaction occurred in TSA for a scheme. The report depicts the total expenditure assignment wise and it include details like UTR no., DN/ RN, Function Head. The report format and other details are given in below sections.

User will follow the path: TSA > TSA 02 - TSA Expenditure Report. The report format and other details are given below:

S. No.	Parameter	Description
1	Report Title	TSA 02 –Expenditure Detail Report
2	Intended Audience	Ministry / Department of Expenditure / Agency users
3	Purpose/ Objective	To Show the Expenditure Detail Report
4	Filters	This report can be filtered by Financial Year, Controller Name, Module Type, PAO, DDO, Scheme Type, Scheme Name, Credit Status, Object Head, Autonomous Body (AB), Sub-AB, From Date and To Date.

Input Screen



Figure 1: TSA 02 – Institute-wise Expenditure Details Input Parameter Screen

S. No.	Headers	Description
1	Ministry	Name of the Ministry having ownership of the scheme
2	Module	CNA-M1/ TSA pertaining to Treasury Single Account
2	Type	

3	Scheme Type	Type of Scheme- Centrally Sponsored/Central Sector Scheme/ Establishment Scheme/ Other Central Expenditure Scheme
4	Scheme	All schemes included in respective Ministry in TSA/ TSA Hybrid
5	PAO	Pay & Accounts Office for this scheme with PAO Code
6	DDO	Drawing and Disbursing Officer under this scheme
7	AB	Autonomous Body
8	Sub-AB	Sub-Autonomous Body
9	Financial	The Financial Year for which information is sought.
9	Year	
10	From Date	Start Date of the report details
11	To Date	Last Date of the report details
12	Figures In	Figures can be Actuals, Thousands, Lakhs and Crores.

Table 1: TSA 02 – Institute-wise Expenditure Details Input Parameter Description

	Jutp	ut																
	CNA-M1/TSA-02 Expenditure Detail Report (Figures in Actuals)									s)								
Please email any	Please email any issues in this report to : giffnis-rollout-dee@gouin																	
FY:		2024-2025																
Ministry:		[002] - WAT	ER RESOURCES				Module Type :		ALL									
Scheme Type :		ALL					Scheme :		ALL									
PAO:		[001793]-PA	AO(HQ), New Delh	i			DDO:		[201794]]-S.O.,M/O WAT	ER RESOURCES, C-WING, GROUND FLOOR SH	ASTRI BHAWAN, NEW DELH	ı					
Credit Status:		-All-					ObjectHead:		ALL									
AB		ALL					SUB AB		ALL									
From Date:		01-04-2024					To Date:		13-02-20	025								
Date of ‡ Transaction	Assignment P	lumber	Unique Transaction ID	Letter/ Sanction No.	Agency	Expenditu Amount	re Voucher Number	Debit 1	xn ID	Debit Status	DN/RN FileName	Debit UTR No.	Function Head	Amount Recieved	Last Available Balance	Credit Success	Credit Failed	Credit Pending
								'			•			'	Grand Total :	62,063,669,746.00	37,475,120.00	63,137.0
12-02-2025	FN- 11011/1/2022/NN NON-EAP/08			25012(13)/5/2022-LME	National Mission for Clean Ganga (NMCG)	56,700.00	BP-2024-25-	67 (002252703	0798	s	DNV6PFMS010672201001202502120001001	000004120220250001735	343504101080235	12,000,000,000.00	8,362,914,877.00	56,700.00	0.00	0.0
12-02-2025	FN- 11011/1/2022/NN NON-EAP/08			F-23014/1/2024-HR NMCG 12 02	National Mission for Clean Ganga (NMCG)	2,001,382.00	BP-2024-25-	70 (02252865	0366	s	DNV6PFMS010672201001202502120004001	000004120220250023505	343504101080235	12,000,000,000.00	8,362,914,877.00	2,001,382.00	0.00	0.0
12-02-2025	FN- 11011/1/2022/NN NON-FAP/OR			File No IT-13013/2/2024- IT NMCG	National Mission for Clean Ganga (NMCG)	11,080.00	BP-2024-25-	68 002252766	5757	S	DNV6PFMS010672201001202502120002001	000004120220250009128	343504101080235	12,000,000,000.00	8,362,914,877.00	11,080.00	0.00	0.0

Figure 2: TSA 02 – Institute-wise Expenditure Details Output Parameters

Report Parameter

S. No.	Output Parameter	Description				
1	Ministry	Name of the Ministry having ownership of the scheme				
2	Module Type	CNA-M1 pertaining to Treasury Single Account				
3	Scheme Type	Type of Scheme- Centrally Sponsored/Central Sector Scheme/ Establishment Scheme/ Other Central Expenditure Scheme				
4	Scheme	All schemes included in respective Ministry in TSA/ TSA Hybrid				
5	PAO	Pay & Accounts Office for this scheme with PAO Code				
6	DDO	Drawing and Disbursing Officer under this scheme				

7	AB	Autonomous Body
8	Sub-AB	Sub-Autonomous Body
9	Financial Year	The Financial Year for which information is sought.
10	From Date	Start Date of the report details
11	To Date	Last Date of the report details
12	Figures In	Figures can be Actuals, Thousands, Lakhs and Crores.

Column No.	Output Parameter	Description
1	Date of Transaction	Date on which Transaction is issue
2	Assignment No	Official Amount Limit Designated by the Authority for this
	7 issignment i vo	Scheme
3	Unique Transaction ID	Unique Identifier in System for each Assignment set based on
	•	the Sanction
4	Letter / Sanction No	Official Letter/ Order Designating total amount sanctioned by the Authority for this Scheme
5	Aganay	Name of the Agency
	Agency	
6	Expenditure Amount	Expenditure done using PFMS against respective Assignment
7	Voucher No	Unique Voucher Number generated by system
8	Debit Txn ID	Unique Identifier in System for Debit Transaction
9	Debit Status	Debit Status- Success/ Failed
10	DN/RN Filename	Debit Notification/ Return Notification associated with each Transaction
11	Debit UTR no	Unique Transaction Reference associated with each debit transaction
12	Function Head	Function Head related to each transaction
13	Amount Received	Total Amount provisioned in Assignment
14	Last amount available	Balance amount after expenditure in the assignment
15	Credit Success	Total Successful credit amount
16	Credit Fail	Total Failed Credit Amount
17	Credit pending	Total Pending Credit Amount

Drill 1- Output Screen

After clicking on the hyperlink of Column 8 (Debit Transaction ID) following data elements will be showcased:

The screen below is TSA 01 Track your Transaction Report. The parameters related to below screen is already mentioned in Section 5.

Financial Year : 2024-2025					PFMS Tra	nsactionId (E	AT):		C022549837553 (Debit)								
Source Agend	су:			CS-Executive Engineer- Investigation Division-NWDA Bhubaneswar-River Basin Management Expenditure													
Ministry:			002-WATER R	ESOURCES													
PAO:			001793-PAO(I	HQ), New De	elhi		DDO:					M/O WATER R		WING, GR	ROUND		
DEBIT DETAIL	.S																
Payment Status	DSC State		OSC UserFirst DSC UserLast	DSC Date	Ack Date	Ack Error Reason NPB (Not Debit Payable Amount Before) Date		Debit Status	Debit Date	# Credit Success	# Credi Failed		Credit nding				
Approved	DigitalSignato	ryLast /		22-02-2025	24-02-2025 08:47:33		22-Feb-2025 4,506.00		Success	24-02-2025	1	0		0			
Assignment /	Account State	ment Deta	ils														
Assign	nment Date		Assignme	nt Sanction	Number		Funds Authority			Account Statement Reconcile Status							
22-	Nov-2024	NV	VDA/HQ/GIA/G	eneral/Sub/	AB/22/11/2024	-	AutoR	lecvAssignme	ntJob			Account Sta	Account Statement Receonciled				
CREDIT DETA	ILS	· ·															
S.No. Letter/Sanction ComponentCode Number Vendor Name Vendor Account Number			Credit Id			it Failure eason	Credi Date		DN/RI	N File		UT	R No.	Amount Debited from Assignment			
																Total :	4,506.00
	op G-184 Dt- 2.2025 2	1.02	SUBHAS	H RA PARUI	61035456323	C022547081177 S			24-02		NS010672301	046202502220	0002001 F	RBI0552	545638593	4,506.00	

4. TSA 03- Institute-wise Summarized Assignment Detail Report

It shows the Institute (Agency)-wise Summarized Assignment Detail Report for particular transaction occurred in TSA for a scheme. This report let the user know about the expenditure details, successful transfer of Assignment, Remaining balance w.r.t. agency (AB/ Sub AB). This report is applicable only for the Schemes which are marked as TSA under Model 1. The report format and other details are given in below sections.

User will follow the path: TSA > TSA 03 - TSA Institute-wise Summarized Assignment Detail Report. The report format and other details are given below:

S. No.	Parameter	Description
1	Report Title	TSA 03 – Institute-wise Summarized Assignment Detail Report
2	Intended Audience	Ministry / Department of Expenditure / Agency users
3	Purpose/ Objective	To Show the Institute-wise Summarized Assignment Detail
4	Filters	This report can be filtered by Financial Year, Controller Name, Module Type, PAO, DDO, Scheme Type, Scheme Name, Object Head, Autonomous Body (AB), Sub-AB, From Date and To Date.

Input Screen

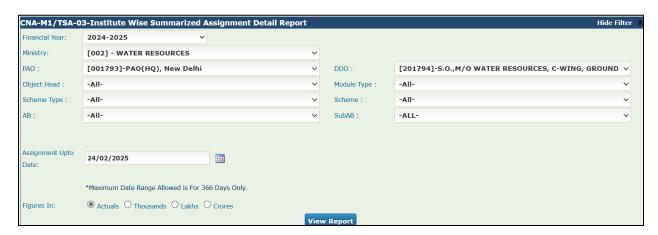


Figure 1: TSA 03 – Institute-wise Summarized Assignment Detail Input Parameter Screen

S. No.	Headers	Description
1	Financial Year	The Financial Year for which information is sought.
2	Ministry	Name of the Ministry having ownership of the scheme
3	Module Type	CNA-M1/TSA pertaining to Treasury Single Account

4	Scheme Type	Type of Scheme- Centrally Sponsored/Central Sector Scheme/ Establishment Scheme/ Other Central Expenditure Scheme
5	Scheme	All schemes included in respective Ministry in TSA/ TSA Hybrid
6	PAO	Pay & Accounts Office for this scheme with PAO Code
7	DDO	Drawing and Disbursing Officer under this scheme
8	AB	Autonomous Body
9	Sub-AB	Sub-Autonomous Body
10	From Date	Start Date of the report details
11	To Date	Last Date of the report details
12	Figures In	Figures can be Actuals, Thousands, Lakhs and Crores.
13	Assignment	Date range for showing the assignment details for assignments within
	Period	this period.

Table 1: TSA 03 – Institute-wise Summarized Assignment Detail Input Parameter Description

o a q	output Screen											
				CNA-M1/TSA-03	Institute-wise Summariz	ed Assignment Detail R	eport					
Please emai	il any iss	ues in this report to : gifmis.rollo	out-doe@gov.in]
Financial Ye	ar:	2024-2025										1
Ministry :		[002] - WATER RESOURCES										1
Module Typ	e:	ALL			Scheme Type :	ALL						1
Scheme :		ALL										1
PAO:		[001793]-PAO(HQ), New Do	elhi		DDO:	[201794]-S.O.,M/O	WATER RESOURCES	, C-WING, GR	ROUND FLOOR S	SHASTRI BHAWAN, NE	W DELHI	
AB:		ALL			SubAB:	ALL						
Figures In:		Actuals										
Assignment	Period :	01-04-2024 till 13-02-2025										
Agency	S.No.	Agency	Agency	Total Issued	Total Successful		Total Expenditure I	ncurred		Balance	Balar	nce
Туре			Account No.	Assignment Limit [A]	Transfer [B]	Total [C] = (S) + (P)	Success (S)	Pending (P)	Failed (F)	[D] = [A] - [B] - [C]	[Including Amou	•
AB	Grand Total [AB]: 78,061,159,546.00		11,268,781,723.00	56,142,701,102.00	56,143,301,361.00	0.00	600,259.00	10,649,076,462.00	10,806,25	0,362.00		
	1	BRAHMAPUTRA BOARD	10696001002	630,000,000.00	30,000,000.00 0.00 378,646,548.00 378,694,532.00 0.00 47,984.00 251,		251,305,468.00	251,305,468.00				
	2	KEN BETWA LINK PROJECT AUTHORITY	10694101001	13,755,800,000.00	55,187,500.00	13,655,383,000.00	13,655,383,000.00	0.00	0.00	45,229,500.00	7,729,500.0	
	3	NATIONAL INSTITUTE OF	10696001003	392,500,000.00	0.00	363,868,191.00	364,198,997.00	0.00	330,806.00	28,301,003.00	28,30	1,003.00

Figure 2: TSA 03 – Institute-wise Summarized Assignment Detail Output Parameters

Report Parameter

S. No.	Output Parameter	Description
1	Financial Year	The Financial Year for which information is sought.
2	Ministry	Name of the Ministry having ownership of the scheme
3	Module Type	CNA-M1 pertaining to Treasury Single Account
4	Scheme Type	Type of Scheme- Centrally Sponsored/Central Sector Scheme/
		Establishment Scheme/ Other Central Expenditure Scheme
5	Scheme	All schemes included in respective Ministry in TSA/ TSA Hybrid
6	PAO	Pay & Accounts Office for this scheme with PAO Code

7	DDO	Drawing and Disbursing Officer under this scheme
8	AB	Autonomous Body
9	Sub-AB	Sub-Autonomous Body
10	From Date	Start Date of the report details
11	To Date	Last Date of the report details
12	Figures In	Figures can be Actuals, Thousands, Lakhs and Crores.
13	Assignment Period	Date range for showing the assignment details for assignments within
		this period.

S No.	Output Parameter	Description							
1	Agency Type	Type of Agency AB/ Sub AB							
2	Agency	Name of the Agency							
3	Agency Account No	Account Number of the respective Agency							
4	Total Issued Assignment Limit[A]	Total Assignment Limit issued by Funding Agency							
5	Total Successful Transfer[B]	Total Provisioned funds given to Recipient one level down agency							
6	Total expenditure[C]= [S]+[P]	Total Expenditure by the AB/ Sub AB							
7	Success[S]	Successful Expenditure by the AB/ Sub AB							
8	Pending[P]	Expenditure Pending on account of AB/ Sub AB							
9	Failed[F]	Failed Expenditure on account of AB/ Sub AB							
10	Balance[D]=[A]- [B]-[C]	Remaining Balance in account of AB/Sub AB = Total Assignment Issued - Successful Transfer- Total Expenditure							
11	Balance [Including Return Amount]	Remaining Balance including the return amount							

5. TSA 04- Assignment Tracking Report

This report intends to track the status of Assignment (Given from PD to AB) and Sub Assignment (Given from AB to Sub AB) issued. Through this report, the user will know the UTR no, DSC status, Funding agency and ACK Date. It is applicable only for the Schemes which are marked as TSA under Model 1. It shows the Assignment Tracking Details for the scheme. The report format and other details are given in below sections.

User will follow the path: TSA > TSA 04 – TSA Assignment Tracking Report. The report format and other details are given below:

S. No.	Parameter	Description
1	Report Title	TSA 04 – Assignment Tracking Report
2	Intended Audience	Ministry / Department of Expenditure / Agency users
3	Purpose/ Objective	To Show the Assignment Tracking Report
4	Filters	This report can be filtered by Financial Year, Transaction Type, Transaction ID, Figures in Actuals, Thousands, Lakhs, Crores

Input Screen



Figure 1: TSA 04 – Assignment Tracking Input Parameter Screen

S	S. No.	Headers	Description				
	1	Transaction	The Transaction Type (Debit/Credit) for which information is sought.				
		Type					
	2	Transaction ID	Transaction ID for which status is sought				
	3	Financial Year	The Financial Year for which information is sought.				
	4	Figures In Figures can be Actuals, Thousands, Lakhs and Crores.					

Table 1: TSA 04 – Assignment Tracking Input Parameter Description

CNA-M1/TSA-04 - TSA Assignment Tracking Report													
Financial Year: 2024-2025 PFMS Transaction ID: C122424542739													
Sanction Type :	Assignment	А	ssignment Type :		AB -> SubAB								
Scheme	Agency Debit Transaction I		Credit Transaction ID	Funding Agency	Amount	DSC Status	Signed On						
Livestock Health and Disease Control-	Director, Disease Control and C122424542739		C122424542739	CS-Disease Control and	5,572,540.00	Digitally Signed	17-12-2024						
[9979]	Farms, Dept. of AHD, UP			Farms, DAH, Uttar Pradesh-		by Agency	03:37:29						
				Liv									
Failure Reason	ACK Date	NACE	C Date	LEN Date	UTR No.	Transfer Date	Transfer Status						
	17-12-2024				RBI3532499403659	17-12-2024	Success						

Figure 2: TSA 04 – Assignment Tracking Output Parameters

Report Parameter

S. No.	Output Parameter	Description								
1	Financial Year	The Financial Year for which information is sought.								
2	PFMS Transaction	PFMS Transaction ID for which status is sought								
	ID									
3	Sanction Type	Type of Sanction i.e. Assignment								
4	Assignment Type	Type of Assignment where either Funding Agency gives the								
		assignment to AB/ AB gives the assignment to Sub AB								

S No.	Output Parameter	Description
1	Scheme	Name of the Scheme with which the Assignment ID is associated
2	Agency	Name of the Agency
3	Debit Transaction ID	Unique Identifier in System for Debit Transaction
4	Credit Transaction ID	Unique Identifier in System for Credit Transaction
5	Funding Agency	Funding agency of the agency associated with Assignment Txn ID
6	Amount	Total Amount associated with the transaction
7	DSC Status	Type of DSC Batch Status - DSC Batch Generated/ Digital Signatory last
8	Signed On	Date on which DSC batch was signed
9	Failure Reason	Reason of Failure given by Agency due to any reason
10	ACK Date	Date on which Acknowledgement is given by RBI
11	NACK Date	Date on which Negative Acknowledgement is given by RBI
12	LEN Date	Limit Execution Notification (LEN) date given by RBI post which Assignment Limit can be executed

13	UTR No	Unique Transaction Reference associated with each transaction
14	Transfer Date	Date of Transfer of funds associated with respective Assignment ID
15	Transfer Status	Depicts the status of Transfer of funds- Success/ Failure/Pending

6. TSA 05- Summarized Assignment Detail

This report intends to give comprehensive details about the assignment issued. The report consists of assignment details agency wise. It includes the TSA expenditure (Successful/ Failed/ Pending), TSA Hybrid Expenditure, Available balance and unspent balance (AB and Sub AB) per assignment. It is applicable only for the Schemes which are marked as TSA under Model 1. The report format and other details are given in below sections.

User will follow the path: TSA > TSA 05 - TSA Summarized Assignment Detail Report. The report format and other details are given below:

S. No.	Parameter	Description					
1	Report Title	TSA 05 - Summarized Assignment Detail					
2	Intended Audience	Ministry / Department of Expenditure / Agency users					
3	Purpose/ Objective	Purpose/ Objective To Show the Summarized Assignment Detail					
4	Filters	This report can be filtered by Financial Year, Controller Name, Module Type, PAO, DDO, Scheme Type, Scheme Name, Object Head, Autonomous Body (AB), Sub-AB, From Date and To Date.					

Input Screen

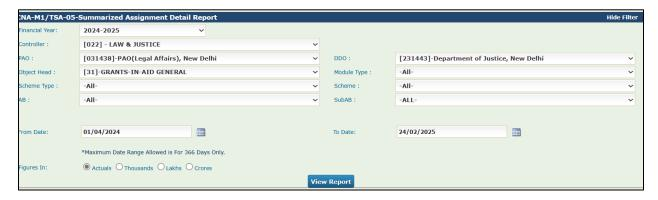


Figure 1: TSA 05 – Summarized Assignment Input Parameter Screen

S. No.	Headers	Description							
1	Controller	Name of the Ministry having ownership of the scheme							
2	Module Type	Type CNA-M1/ TSA pertaining to Treasury Single Account							
3	Scheme Type	Type of Scheme- Centrally Sponsored/ Central Sector Scheme/ Establishment Scheme/ Other Central Expenditure Scheme							
4	Scheme	All schemes included in respective Ministry in TSA/ TSA Hybrid							
5	PAO	Pay & Accounts Office for this scheme with PAO Code							

6	DDO	Drawing and Disbursing Officer under this scheme
7	AB	Autonomous Body
8	Sub-AB	Sub-Autonomous Body
9	Financial Year	The Financial Year for which information is sought.
10	Figures In	Figures can be Actuals, Thousands, Lakhs and Crores.

Table 1: TSA 05 – Summarized Assignment Input Parameter Description

	~																			
							CNA-M1/1	TSA-05 Summa	rized Assign	nment Detail	Report									
	l any issues in this repo	ut to - almir rollores	doe@acu in																	
ease email		10221 - LAW & JUS					Module T	une ·				ALL								
cheme Typ		ALL					Scheme	, p					EGAL AID DEFE	NSE COUR	ISEL SYST	FM (LADCS)				
AO:		10314381-PAO(Lea	and Official No.	u Dollsi			DDO:						Department of J			En (Entido)				
40:		ALL	jai Arrairs), Nev	Deini			SubAB:					ALL	Department or 3	usace, Ne	W Deini					
3:							SUDAD:					ALL								
nancial Ye		2024-2025																		
om Date:		01-04-2024		/			To Date:					31-03-20	25							
Agency Type	Sanction letter No./Assignment No.	Date of Issue	Credit Assignment ID	Scheme	Name of Institution	Amount Released to AB	Assignment Released to SubAB	Assignment Released to SubAB (Incl. Return Received)	Expenditure by AB (Approved Expenditure)	Expenditure by SubAB (Approved Expenditure)	Assignment Returned by AB to PAO	Assignme nt Returned by Sub	Expenditure Success	Expendit ure Failed	Expendit ure Pending	Expenditure	Pending for DSC	TSA Hybrid Expenditure	Available Balance (As per Actual Expenditure)	Unspent Balance
						[A]	[8]	[81]	(C)	[D]	[E]	(F)	[G]	(H)		(1) = (G) - (H) +	[K]		[H] - [E] + [F] - [L] SubAB = [B] + [H] - [F] - [L]	SubAB = [B1] - [G] - [L]
					Grand Total :	1,000,000,000.00		967,500,000.00			0.00	0.00	17,488,831.00	0.00		17,488,831.00	67,100.00	0.00		
		Total: -LAP(JUS)- 2024-09-27 S092404057125 4287 NATIONAL LEGAL SERVICE				500,000,000.00	500,000,000.00				0.00	0.00	12,498,831.00	0.00		12,498,831.00	67,100.00	0.00		487,434,069.00
AB	A-60011/22/2023-LAP(JU Part(2)(E-8954)	(S)- 2024-09-27 12:00:00	S092404057125	4287	NATIONAL LEGAL SERVICE AUTHORITY	500,000,000.00	1 -1	500,000,000.00	0.00	0.00	0.00	0.00	0.00	0.00	0.00	0.00	0.00	0.00	0.00	0.00
SubAB	G/2/2020-		C102428780842	4287	MANIPUR STATE LEGAL		5.000.000.00	5,000,000,00	0.00	4.342.340.00	0.00	0.00	4.342.340.00	0.00	0.00	4.342.340.00	0.00	0.00	657.660.00	657,660.00
	25/NALSA/LADCS/2002	2 12:00:00		1	SERVICES AUTHORITY	1														
SubAB	G/2/2024-		C102428389414	4287	Andhra Pradesh State Legal		10,000,000.00	10,000,000.00	0.00	100.00	0.00	0.00	0.00	0.00	0.00	0.00	100.00	0.00	10,000,000.00	9,999,900.00
	25/NALSA/LADES/1983		 	<u> </u>	Services Authority															
SubAB	G/2/2024- 25/NALSA/LADCS/1984		C102428391505	4287	Arunachal Pradesh State Legal Services Authority	1	7,500,000.00	7,500,000.00	0.00	0.00	0.00	0.00	0.00	0.00	0.00	0.00	0.00	0.00	7,500,000.00	7,500,000.00
SubAB	G/2/2024-		C102428393498	4287	ASSAM STATE LEGAL		20.000.000.00	20.000.000.00	0.00	0.00	0.00	0.00	0.00	0.00	0.00	0.00	0.00	0.00	20,000,000,00	20.000.000.00
	25/NALSA/LADCS/1985	5 12:00:00			SERVICES AUTHORITY 3	1														
SubAB	G/2/2024- 25/NALSA/LADCS/1986	6 12:00:00	C102428399218		BIHAR STATE LEGAL SERVICES AUTHORITY 4	-	20,000,000.00			0.00		0.00	0.00				0.00	0.00		20,000,000.00
SubAB	G/2/2024- 25/NALSA/LADCS/1987 dated 10.10.2024	7 12:00:00	C102428751093		STATE LEGAL SERVICES AUTHORITY, UT, CHANDIGARH 31	-	2,500,000.00	2,500,000.00		0.00	0.00	0.00	0.00	0.00			0.00	0.00	2,500,000.00	2,500,000.00
SubAB	G/2/2024-		C102428402443	4287	CHHATISGARH STATE	_	20,000,000.00	20,000,000.00	0.00	0.00	0.00	0.00	0.00	0.00	0.00	0.00	0.00	0.00	20,000,000.00	20,000,000.00
	25/NALSA/LADCS/1988				LEGAL SERVICES							0.00			0.00					
SubAB	G/2/2024- 25/NALSA/LADCS/1985		C102428752016	4287	Dadar and Nagar Haveli State Legal Service Authority.	1	500,000.00	500,000.00	0.00	326,774.00	0.00	0.00	259,774.00	0.00	0.00	259,774.00	67,000.00	0.00	240,226.00	173,226.00
SubAB	G/2/2024-		C102428753054	4287	STATE LEGAL SERVICES		500,000,00	500,000.00	0.00	500.000.00	0.00	0.00	500.000.00	0.00	0.00	500,000,00	0.00	0.00	0.00	0.00
	DEINIAL CALL ADDOCHOOD				ALITHOODING DAMANIS DILL															

Figure 2: TSA 05 – Summarized Assignment Output Parameters

Report Parameter

S. No.	Output Parameter	Description
1	Ministry	Name of the Ministry having ownership of the scheme
2	Module Type	CNA-M1/ TSA pertaining to Treasury Single Account
3	Scheme Type	Type of Scheme- Centrally Sponsored/ Central Sector Scheme/ Establishment Scheme/ Other Central Expenditure Scheme
4	Scheme	All schemes included in respective Ministry in TSA/ TSA Hybrid
5	PAO	Pay & Accounts Office for this scheme with PAO Code
6	DDO	Drawing and Disbursing Officer under this scheme
7	AB	Autonomous Body
8	Sub-AB	Sub-Autonomous Body
9	Financial Year	The Financial Year for which information is sought.
10	From Date	Starting Date of the report details
11	To Date	Last Date of the report details

Column No.	Output Parameter	Description
------------	------------------	-------------

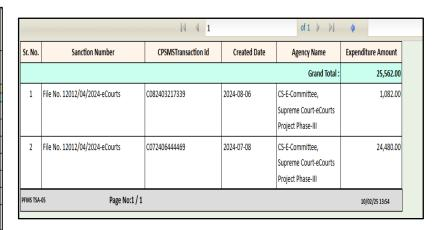
1	Agency Type	AB or Sub-AB
2	No / Assignment	Official Letter/ Order Designating total amount sanctioned by the Authority for this Scheme
3	Date of Issue	Date of Issue of the Sanction
4	_	Unique Identifier in System for each Assignment set based on the Sanction
5	Scheme	Unique Identifier in System for the Scheme
6	Name of Institution	Name of the Agency.
[A]	Amount Released to AB	Funds provided to the Autonomous Body
[B]	Released to Sub-	Funds sanctioned/provisioned to the Sub-Autonomous Body by Autonomous Body
[B1]	ΛR	Funds sanctioned/provisioned to the Sub-Autonomous Body including the Return initiated by Sub-Autonomous Body
[C]	Expenditure by AB (Approved Expenditure)	Expenditure done by the Autonomous Body
[D]	Expenditure by Sub AB (Approved Expenditure)	Expenditure done by the Sub-Autonomous Body
[E]	Assignment Returned by AB to PAO	Funds Returned by Autonomous Body to Pay & Accounts Office
[F]	Assignment Returned by Sub AB to AB	Funds Returned by Sub AB to AB
[G]	Expenditure Success	Funds Successfully Transferred
[H]	Expenditure Failed	Funds which were not transferred
[I]	Expenditure Pending	Funds which are in process of Transfer.
[J] = [G] - [H] + [I]	TOTAL Actual	Total Actual Expenditure calculated by [J] = [G] - [H] + [I]
[K]	Pending for DSC	Funds which are yet to be cleared through DSC Signing
[L]	Expenditure	Funds which are successfully transmitted to Child Agencies.
AB = [A] - [B] + [H] -	(Ac ner Actual	Available Balance in Assignment Calculated by $AB = [A] - [B] + [H] - [E] + [F]$ Sub $AB = [B] + [H] - [F]$

[E] + [F]		
SubAB = [B]		
+ [H] - [F]		
AB = [A]-		
[B1] - [E] -		Assignment Balance which is not utilized as of last date of the report.
[G]	Unspent Balance	Calculated for $AB = [A] - [B1] - [E] - [G]$
SubAB =		Sub AB = [B1] - [G]
[B1] - [G]		

Drill 1- Output Screen

After clicking on the hyperlink of Column D (Expenditure by Sub AB (Approved Expenditure)) following data elements will be showcased:

Assignment Released to SubAB (Incl. Return Received) [B1]	Expenditure by AB (Approved Expenditure		Expenditure by SubAB (Approved Expenditure)		Assignment Returned by AB to PAO [E]	Assignme nt Returned by Sub [F]
967,500,000.00	0.0		17,555,931.00		0.00	0.00
500,000,000.00	0.0		12,565,931.00	Ц	0.00	0.00
500,000,000.00			0.00		0.00	0.00
5,000,000.00	0.0	D	4.342.340.00		0.00	0.00
10,000,000.00	0.0	D	100.00		0.00	0.00
7,500,000.00	0.0	D	0.00		0.00	0.00
20,000,000.00	0.0	D	0.00	Ī	0.00	0.00
20,000,000.00	0.0	D	0.00	Ī	0.00	0.00
2,500,000.00			0.00		0.00	0.00
20,000,000.00			0.00		0.00	0.00
500,000.00		П	326.774.00		0.00	0.00
500,000.00	0.0	D	500.000.00	П	0.00	0.00



Drill 1- Parameter Description

Column No.	Output Parameters	Description
1	Sanction Number	Official Letter/ Order Designating total amount sanctioned by the Authority for this Scheme
2	CPSMS Transaction Id	Unique Identifier in System for each Assignment set based on the transaction
3	Created Date	Date of Issue of the Sanction
4	Agency Name	Name of the agency against which Transaction has happened
5	Expenditure Amount	Funds Successfully transferred and spent

7. TSA 07- Transfer Detail Report

This report intends to showcase the details of Assignment (Given from PD to AB) and Sub Assignment (Given from AB to Sub AB) details. The details include the assignment details, its sanctioned amount and agency details. It is applicable only for the Schemes which are marked as TSA under Model 1. The report format and other details are given in below sections.

User will follow the path: TSA > TSA 07 – TSA Transfer Detail Report. The report format and other details are given below:

S. No.	Parameter	Description
1	Report Title	TSA 07 – Transfer Detail Report
2	Intended Audience	Ministry / Department of Expenditure / Agency users
3	Purpose/ Objective	To Show the Status Details for a TSA Transfer of Assignment
4	Filters	This report can be filtered by Financial Year, Controller Name, Module Type, PAO, DDO, Object Head, Scheme Type, Scheme Name, Autonomous Body (AB), Sub-AB, From Date and To Date.

Input Screen



Figure 1: TSA 07 – Track Your TSA Transfer Input Parameter Screen

S. No.	Input Parameters	Description
1	Controller	Name of the Ministry having ownership of the scheme
2	Module Type	CNA-M1/TSA pertaining to Treasury Single Account

3	Scheme Type	Type of Scheme- Centrally Sponsored/ Central Sector Scheme/
		Establishment Scheme/ Other Expenditure Scheme
4	Scheme	All schemes included in respective Ministry in TSA/ TSA Hybrid
5	PAO	Pay & Accounts Office for this scheme with PAO Code
6	DDO	Drawing and Disbursing Officer under this scheme
7	AB	Autonomous Body
8	Sub-AB	Sub-Autonomous Body
9	Financial Year	The Financial Year for which information is sought.
10	From Date	Start Date of the report details
11	To Date	Last Date of the report details
12	Figures In	Figures can be Actuals, Thousands, Lakhs and Crores.

Table 1: TSA 01 – Track Your TSA Transfer Input Parameter Description

Please email any issues in this report to	: gifmis.rollout-doe@go	v.in							
Ministry:	[002] - WATER RESO	002] - WATER RESOURCES							
Module Type :	ALL			Scheme Type :	ALL	ALL			
Scheme :	[1173] - River Basin I	Management		•					
PAO:	[001793]-PAO(HQ), I	New Delhi		DDO:	[201794]-S.O.,I DELHI	[201794]-S.O.,M/O WATER RESOURCES, C-WING, GROUND FLOOR SHASTRI BHAWAN, NEW DELHI			
AB	ALL			SubAB	ALL				
FY:	2024-2025			•					
From Date: 01-04-2024			To Date:	Date: 12-02-2025					
Assignment Sanction No.	Assignment Limit	Letter/ Sanction No.	Date of Transaction	PFMS Debit Transaction Id (PPA No.)	Agency Code	Agency Description	Agency Account Number	Assignment Limi Transferred	
				1			Grand Total :	22,379,441,44	
NWDA/HQ/GIA/Salary/30/04/2024-							Total :	1,400,00	
Valsad	1,400,000.00	NWDA/HQ/GIA/Salary/30/04/2024- Valsad	30-04-2024	C042418009900	GJVL00002455	Executive Engineer, Investigation Division, NWDA, Valsad	10672701004	1,400,00	
NWDA/HQ/GIA/Salary/30/04/2024-				•			Total :	750,00	
Vadodara	750,000.00	NWDA/HQ/GIA/Salary/30/04/2024- Vadodara	30-04-2024	C042418012640	GJVD00006538	EXECUTIVE ENGINEER, INVESTIGATION DIVISION, NWDA, VADODARA	10672701005	750,00	

Figure 2: TSA 07 – Track Your TSA Transfer Output Parameters

Report Parameter

S. No.	Headers	Description
1	Ministry	Name of the Ministry having ownership of the scheme
2	Module Type	CNA-M1/TSA pertaining to Treasury Single Account
3	Scheme Type	Type of Scheme- Central Sector Scheme/ Establishment Scheme/ Other
		Expenditure Scheme
4	Scheme	All schemes included in respective Ministry in TSA/ TSA Hybrid
5	PAO	Pay & Accounts Office for this scheme with PAO Code
6	DDO	Drawing and Disbursing Officer under this scheme
7	AB	Autonomous Body
8	Sub-AB	Sub-Autonomous Body
9	Financial Year	The Financial Year for which information is sought.
10	From Date	Start Date of the report details
11	To Date	Last Date of the report details

Column No.	Output Parameter	Description
1	Assignment Limit	Limit associated with the Assignment issued
2	Assignment Sanction No.	Official Letter/ Order Designating total amount sanctioned by the Authority for this Scheme
3	Letter Sanction No.	Assignment Sanction Order issued by the Authority for this Scheme
4	Date of Transaction	Date on which Transaction is issued
5		Unique Identifier in System for each Assignment set based on the Sanction
6	Agency Code	Unique agency code of the agency as per PFMS
7	Agency Description	Name of the Agency
8	Agency Account NO	Account No of the Agency
9	Assignment Limit Transferred	Assignment limit which is transferred to Sub AB/ AB out of total assignment received.

8. TSA 08 - TSA Expenditure Rejected/ Cancelled/ Reversal Report

This Report provides an overview of financial transactions that were either not approved, nullified, or reversed for particular transaction occurred in TSA for a scheme. It includes details such as the reason for rejection, cancellation, or reversal, and the amounts involved. This report helps in tracking anomalies and ensuring accurate financial records. This report is applicable only for the Schemes which are marked as TSA under Model 1. The report format and other details are given in below sections.

User will follow the path: TSA > TSA 08 - TSA Expenditure Rejected/ Cancelled/ Reversal Report. The report format and other details are given below:

S. No.	Parameter	Description
1.	Report Title	TSA 08 –TSA Expenditure Rejected/ Cancelled/ Reversal
2	Intended Audience	Ministry / Department of Expenditure / Agency users
3.	Purpose/ Objective	To Show the Status Details for a TSA Transaction whether it is Rejected/ Cancelled/ Reversal
4.	Filters	This report can be filtered by Financial Year, Controller Name, Module Type, PAO, DDO, Scheme Type, Scheme Name, Autonomous Body (AB), Sub- AB, From Date and To Date.

Input Screen



Figure 1: TSA 08 – Track Your TSA Expenditure Rejected/ Cancelled/ Reversal Input Parameter Screen

S. No.	Input Parameters	Description
1	Controller	Name of the Ministry having ownership of the scheme
2	Module Type	TSA / CNA-M1 pertaining to Treasury Single Account
3	Scheme Type	Type of Scheme- Centrally Sponsored/Central Sector Scheme/ Establishment Scheme/ Other Central Expenditure Scheme
4	Scheme	All schemes included in respective Ministry in TSA/ TSA Hybrid
5	PAO	Pay & Accounts Office for this scheme with PAO Code

6	DDO	Drawing and Disbursing Officer under this scheme
7	AB	Autonomous Body
8	Sub-AB	Sub-Autonomous Body
9	Financial Year	The Financial Year for which information is sought.
10	From Date	Start Date of the report details
11	To Date	Last Date of the report details
12	Figures In	Figures can be Actuals, Thousands, Lakhs and Crores.

Table 1: TSA 08 – Track Your TSA Expenditure Rejected/ Cancelled/ Reversal Input Parameter Description

Surput Screen																
																_
Please 6	email any issues	in this report to : gifmis.rollout	t-doe@gov.in													
Ministr	y:		[002] - WATER	RESOURCES			Modu	le Type :		ALL						
Scheme	Type :		ALL				Scher	ne :		ALL						1
PAO:			[001793]-PAO(HQ), New Delhi			DDO			[201794]-S.O.	M/O WATER R	ESOURCES, C-WIN	NG, GROUND FLO	OR SHASTRI BHAV	WAN, NEW DELHI	1
AB:			ALL				SubA	3:		ALL						1
Financia	al Year :		2024-2025													1
From D	ate:		01-04-2024				To Da	te:		11-02-2025						1
Sr. No.	Date of Transaction	Assignment Num	ber	Assignment ID	Agency	Expenditure Amount	Voucher Number	Debit Txn ID	Payment Batch	Failure Date (Dr.)	Total Txn Count	Affected Txn Count	Affected Txn Amount	Transaction Status	Reason	Function Head
									Status	(=,						
1	01-01-2025	11012(11)/1/2020/Budget NN	/ICG 01	C122449694666	[SPMGNGRBA] - STATE PROGRAM MANAGEMENT GROUP	100,000.00	BP-2024-25-245	C012522141832	Rejected	2025-01-07	1	0	0.00	Rejected	Rejeted by Agency	34350410108023
2	22-11-2024	NWDA/HQ/GIA/General/Sub/ Lucknow	AB/22/11/2024-	C112428762182	[UPLU00006386] - Executive Engineer Investigation division Lucknow	13,702.00	BP-2024-25-199	C122425972939	Approved	2024-12-18	1	1	13,702.00	Failed		27018080021023
3	22-11-2024	NWDA/HQ/GIA/General/Sub/ Patna	AB/22/11/2024-	C112428761143	[BRPA00005717] - Executive Engineer, Investigation Division, NWDA, Patna	20,000.00	BP-2024-25-144	C112435262137	Rejected	2024-11-27	1	0	0.00	Rejected	Rejeted by Agency	27018080021023
4	30-10-2024	X-11011/2/2023-O/o DC(B&B) 642	-MOWR/638-	\$102404510864	[BB] - Brahmaputra Board	29,017.00	BP-2024-25-505	C012542434173	Approved	2025-01-21	1	1	29,017.00	Failed		27110180033003
5	30-10-2024	X-11011/2/2023-O/o DC(B&B) 642	-MOWR/638-	\$102404510864	[BB] - Brahmaputra Board	1,150,692.00	BP-2024-25-448	C122451378984	Rejected	2025-01-01	10	0	0.00	Rejected	Rejeted by Agency	27110180033003

Figure 2: TSA 08 – Track Your TSA Expenditure Rejected/ Cancelled/ Reversal Output Parameters

Report Parameter

S. No.	Headers	Description	
1	Ministry	Name of the Ministry having ownership of the scheme	
2	Module Type	TSA / CNA-M1 pertaining to Treasury Single Account	
3	Scheme Type	Type of Scheme- Centrally Sponsored/Central Sector Scheme/ Establishment	
		Scheme/ Other Central Expenditure Scheme	
4	Scheme	cheme All schemes included in respective Ministry in TSA/ TSA Hybrid	
5	PAO	Pay & Accounts Office for this scheme with PAO Code	
6	DDO	Drawing and Disbursing Officer under this scheme	
7	AB	Autonomous Body	
8	Sub-AB Sub-Autonomous Body		
9	Financial Year	ancial Year The Financial Year for which information is sought.	
10	From Date	om Date Start Date of the report details	
11	To Date	Last Date of the report details	

Column No.	Output Parameter	Description

1	Date of Transaction	Date on which Transaction happened		
2	Sanction letter	Official Letter/ Order Number Designating total amount		
	No./Assignment No.	sanctioned by the Authority for this Scheme		
3	Agency	Name of the Agency and its unique Agency Code		
4	Assignment ID	Unique Identifier in System for each Assignment / Transaction based on the Sanction		
5	Expenditure Amount	Total expenditure amount against Assignment Issued		
6	Voucher Number	Voucher number as generated by the system		
7	Debit Transaction ID	Unique Identifier in System for each debit transaction based on assignment issues		
8	Payment Batch Status	Status of the batch whether it is Approved or rejected		
9	Failure Date (Dr.)	Date of the transaction when it got failed		
10	Total Transaction Count	Total no. of transactions included for each assignment.		
11	Affected Txn. Count	No. of transactions which got rejected/ reversed out of total no. of transactions for each assignment		
12	Affected Txn. Amount	Total amount of transactions which got rejected/ reversed out of total no. of transactions for each assignment		
13	Reason	Reason provided by the Agency for the rejection/ reversal of the transaction		
14	Function Head	Function Head corresponding to each transaction ID		

Drill 1- Screen Output

After clicking on the hyperlink of Column 8 (Debit Txn. ID) following data elements will be showcased:

	TSA Expenditure Failed Transaction Details														
Please	Please email any issues in this report to: gifmis.rollout-doe@gov.in														
Ministr	y:		[002] - WATER I	RESOURCES		Scheme		-All-							
PAO:			[001793]-PAO(HQ), New Delhi			DDO: [201794]-S.O.,M/O WATER RESOU SHASTRI BHAWAN, NEW DELHI		[201794]-S.O.,M/O WATER RESOURCES, C- SHASTRI BHAWAN, NEW DELHI	CES, C-WING, GROUND FLOOR						
AB:			-All-			SubAB: -ALL-		-ALL-							
Financia	al Year :		2024-2025	2024-2025			Debit Txn ID : C122425972939								
From Da	ate:		01-04-2024			To Date: 12-02-2025		12-02-2025							
Sr. No.	Credit Transaction ID	Cre	Failure Date (Cr.) Bank Txn Completi		Bank Txn Completion Id Bank Txn Completion Date		Failure Reason	Assignment Amount Reversed	Credit Amount						
1	C122424562144		F 2024-12-18 RNV6PFMS0106723010		RNV6PFMS010672301043202	241218090001	2024-12-18	R01 ACCOUNT CLOSED	Y	13,702.00					
P	FMS TSA-08				Page No:	1/1			12/02/25 11:0	PFMS TSA-08 Page No:1/1 12/02/25 11:04					

Figure 3: TSA 08 – Track Your TSA Expenditure Rejected/ Cancelled/ Reversal Drill 1- Input Parameter Screen

Drill 1 – Column Header Details

S. No.	Headers	Description
1	Ministry	Name of the Ministry having ownership of the scheme
2	Scheme	All schemes included in respective Ministry in TSA/TSA Hybrid
3	PAO	Pay & Accounts Office for this scheme with PAO Code

4	DDO	Drawing and Disbursing Officer under this scheme
5	AB	Autonomous Body
6	Sub-AB	Sub-Autonomous Body
7	Debit Trxn ID	Unique Identifier in System for each debit transaction
8	Financial Year	The Financial Year for which information is sought.
9	From Date	Start Date of the report details
10	To Date	Last Date of the report details

Drill 1- Parameter Description

Column No.	Output Parameters	Description
1	Credit Transaction ID	Unique Identifier in System for each credit transaction
		based on assignment issued
2	Credit Status	Status of the Credit- F (Failure)/ S (Success)
3	Failure Date	Date when the transaction got failed
4	Bank Txn Completion ID	Unique Identifier given by Bank for each Transaction
		starting with DN (Debit Notification)/ RN (Return
		Notification)
5	Bank Txn Completion Date	Date when transaction got reversed/ failed at Bank
6	Failure Reason	Reason given by the Bank for the failure
7	Assignment Reversed Amount	Represents the status whether the Assignment Amount has
		been reversed- Y (Yes)/ N (No)
8	Credit Amount	Total Amount of respective Assignment returned

9. TSA 09- DSC Batch Report Status

DSC are the digital equivalent (that is electronic format) of physical or paper certificates. DSC is required after processing expenditure file and before forwarding the file to next level. Thus, this report shows the DSC (Digital Signature Certificate) status w.r.t. every batch created for signature at Funding agency. While observing the DSC, the status can be seen as XML Batch Generated (Batch Created; Not signed)/ Digital Signatory Last (Batch Created; Signed). The applicable only for the Schemes which are marked as TSA under Model 1. The report format and other details are given in below sections.

The user will follow the path: TSA/ CNA M1> TSA 09 - DSC Batch Status Report. The report format and other details are given below

S. No.	Parameter	Description
1	Report Title	TSA 09 – DSC Batch Status Report
2	Intended Audience	Ministry / Department of Expenditure / Agency users
3	Purpose/ Objective	To Show the DSC Batch Status
4	Filters	This report can be filtered by Financial Year, Controller Name, Module Type, PAO, DDO, Object Head, DSC Batch Status, Scheme Type, Scheme Name, Object Head, Autonomous Body (AB), Sub- AB, From Date and To Date

Input Screen



Figure 1: TSA 09 -DSC Batch Status Input Parameter Screen

S. No.	Headers	Description
1	Controller	Name of the Ministry having ownership of the scheme
2	Module Type	TSA / CNA-M1 pertaining to Treasury Single Account

3	Scheme Type	Type of Scheme- Centrally Sponsored/Central Sector Scheme/ Establishment Scheme/ Other Central Expenditure Scheme	
4	Scheme	All schemes included in respective Ministry in TSA/ TSA Hybrid	
5	PAO	Pay & Accounts Office for this scheme with PAO Code	
6	DDO	Drawing and Disbursing Officer under this scheme	
7	DSC Batch	Type of DSC Batch Status - DSC Batch Generated/ Digital Signatory	
	Status	last	
8	Object Head	Represents Economic nature of Expenditure e.g.– Grant In Aid	
9	AB	Autonomous Body	
10	Sub-AB	Sub-Autonomous Body	
11	Financial Year	The Financial Year for which information is sought.	
12	From Date	Start Date of the report details	
13	To Date	Last Date of the report details	
14	Figures In	Figures can be Actuals, Thousands, Lakhs and Crores.	

Table 1: TSA 09 –TSA DSC Batch Status Input Parameter Description

			CNA-M	1/TSA	-09 DSC B	atch Statu	ıs Report	
								(Figures In Actuals)
Please e	email any i	issues in th	nis report to : gifmis.rollout-	doe@gov.	in			
Financia	l Year :	2024-202	5					
Ministry	/ :	[002] - W	ATER RESOURCES					
PAO :		[001793]-	[001793]-PAO(HQ), New Delhi DDO : [201794]-S.O.,M/O WATER RESOURCES, C-WING, GROUND FLOOR SHASTRI BHAWAN, NEW DELHI					
Object I	Head :	ALL				Scheme Type :	ALL	
Scheme		ALL						
DSC Bat	ch Status	s -All- Module Type : ALL						
AB :		ALL				SubAB:	ALL	
Financia	ıl Year :	2024-2025						
From Da	ate:	01-04-2024 To Date: 11-02-2025						
S.No.	Bato	h No	Created On	Number of Files	Amount	Bate	ch Status	Reason of Rejection
1	T853107		02-Apr-2024 11:20:51	1	1,162,681,770.0	,162,681,770.00 DigitalSignat		
2	<u>T854169</u>		12-Apr-2024 18:46:36	3	60,326.0	00 DigitalSignat	coryLast	
3	<u>T854170</u>		12-Apr-2024 18:49:11	2	23,536,852.00 DigitalSignate		coryLast	
4	<u>T854233</u>		15-Apr-2024 12:03:47	1	320,000.00 DigitalSignate		coryLast	
5	T854876		18-Apr-2024 11:25:48	3	121,740.0	00 DigitalSignat	toryLast	

Figure 2: TSA 09 – TSA DSC Batch Status Output Parameters

Report Parameter

S. No.	Output Parameter	Description		
1	Ministry	Name of the Ministry having ownership of the scheme		
2	Module Type	TSA / CNA-M1 pertaining to Treasury Single Account		
3	Scheme Type	Type of Scheme- Centrally Sponsored/Central Sector Scheme/		
		Establishment Scheme/ Other Central Expenditure Scheme		
4	Scheme	All schemes included in respective Ministry in TSA/ TSA Hybrid		
5	PAO	Pay & Accounts Office for this scheme with PAO Code		
6	DDO	Drawing and Disbursing Officer under this scheme		
7	DSC Batch Status	Type of DSC Batch Status - DSC Batch Generated/ Digital Signatory		
		last		
8	Object Head	Represents Economic nature of Expenditure e.g Grant In Aid		
9	AB	Autonomous Body		
10	Sub-AB	Sub-Autonomous Body		
11	Financial Year	The Financial Year for which information is sought.		
12	From Date	Start Date of the report details		
13	To Date	Last Date of the report details		

Parameter Description

S No.	Output Parameter	Description
1	Batch No	Batch Number generated by the PFMS System
2	Created on	Date of the creation of Batch in the PFMS by User
3	No. of Files	Contains no. of transaction files in a respective batch
4	Amount	Total amount of files contained in a single batch
5	Batch Status	Status of the batch- DSC Batch Generated/ Digital Signatory last
6	Reason of	Reason of Rejection given by Agency in case if the Batch is
	Rejection	rejected

Drill 1- Screen Output

After clicking on the hyperlink of Column 2 (Batch No.) following data elements will be showcased:

CNA-M1/TSA-09 DSC Batch Status Report (Drill -1) (Figures In Actuals)								
Please email any	Please email any issues in this report to: gifmis.rollout-doe@gov.in							
Ministry : [002] - WATER RESOURCES		TER RESOURCES	Scheme ALL		ALL	ALL		
PAO : [001793]-PAO(HQ), New Delhi				[201794]-S.O.,M/O WATER RESOURCES, C-WING, GROUND FLOOR SHASTRI BHAWAN, NEW DELHI				
AB: ALL			SubAB:		ALL			
From Date: 12-01-2025		5	To Date:		11-02-2025			
Batch Number: T854170		Account Number :			10696001003			
Sr. No. Payment DSC Status Debi		Debit Transaction Id	Debit Status	Create	d On	Voucher No	Amount	
Grand Total: 23,536,852.00								
1	1 DigitalSignatoryLast CC		<u>C042409303988</u>	s	12-04-2024		BP-2024-25-4	1,438.00
2 DigitalSignatoryLast <u>C042409304659</u>		S 12-04-2024		BP-2024-25-5	23,535,414.00			
CNA-M1/TSA-09 DSC E	CNA-M1/TSA-09 DSC Batch Status Report (Drill-1) Page No:1 / 1 11/02/25 17:22							

Figure 3: TSA 09 – TSA DSC Batch Status Drill 1- Output Parameters

Drill 1- Column Header Details

S. No.	Output Parameter	Description
1	Ministry	Name of the Ministry having ownership of the scheme
2	Scheme	All schemes included in respective Ministry in TSA/TSA Hybrid
3	PAO	Pay & Accounts Office for this scheme with PAO Code
4	DDO	Drawing and Disbursing Officer under this scheme
5	AB	Autonomous Body
6	Sub-AB	Sub-Autonomous Body
7	From Date	Start Date of the report details
8	To Date	Last Date of the report details
9	Batch Number	Batch Number generated by the PFMS System
10	Account Number	Number of the Account

Drill -1 Parameter Description

Column No.	Output Parameters	Description
	Payment DSC Status	Type of DSC Batch Status - DSC Batch Generated/ Digital Signatory last
2	Debit Transaction Id	Unique Identifier in System for each Transaction
3	Debit Status	Status of Transaction whether it is Success/Failure
4	Created on	Date of Initiation of the Transaction

5	Voucher No	Voucher no generated while creating Bulk payment
6	Amount	Amount of the transaction initiated in each transaction

Drill 2- Screen Output

After clicking on the hyperlink of Column 3 (Debit Transaction ID.) following data elements will be showcased:

The screen below is TSA 01 Track your Transaction Report. The parameters related to below screen is already mentioned in Section 2.

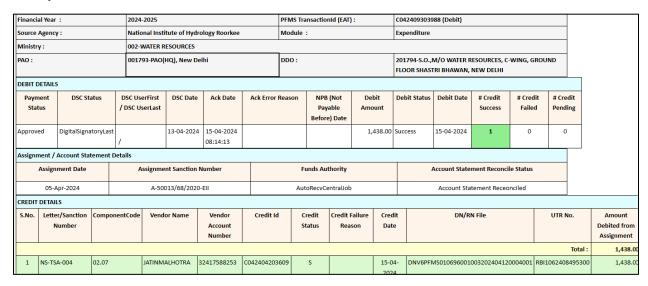


Figure 4: TSA 09 – TSA DSC Batch Status Drill 2- Output Parameters

10. TSA 10 - Scheme Type Wise Status Summary Report

This Report provides a concise overview of the current status of various schemes categorized by their types i.e. Centrally Sponsored/Central Sector Scheme/ Establishment Scheme/ Other Expenditure Scheme. The report highlights the progress, overall Budget, no. of CNA and Sub AB, Expenditure done by AB/ Sub AB and total cash outflow for each scheme type. This report is applicable only for the Schemes which are marked as TSA under Model 1. The report format and other details are given in below sections.

The user will follow the path: TSA/ CNA M1> TSA 10 - Scheme Type Wise Status Summary Report. The report format and other details are given below

S. No.	Parameter	Description
1	Report Title	TSA 10 – Scheme Type Wise Status Summary Report
2	Intended Audience	Ministry / Department of Expenditure / Agency users
3	Purpose/ Objective	To Show the Child Agency Wise Limit Vs Expenditure Report
4	Filters	This report can be filtered by Financial Year, Controller Name, Module Type, Scheme Type, Scheme Name, Autonomous Body and Figures In

Input Screen



Figure 1: TSA 10 – Scheme Type Wise Status Summary Input Parameter Screen

No.	Headers	Description
1	Controller	Name of the Ministry having ownership of the scheme
2	Module Type	CNA-M1/TSA pertaining to Treasury Single Account
3	Scheme Type	Type of Schemes - Centrally Sponsored/Central Sector Scheme/ Establishment Scheme/ Other Expenditure Scheme
4	Scheme	All schemes included in respective Ministry in TSA/ TSA Hybrid

5	5	AB	Autonomous Body
6	6	Financial Year	The Financial Year for which information is sought.
7	7	Figures In	Figures can be in Actuals, Thousands, Lakhs and Crores

Table 1: TSA 10 – Scheme Type Wise Status Summary Input Parameter Description

	CNA-M1/TSA-10 : Scheme Type Wise Status Summary (As on 24-Feb-2025)												
	(Figures in Actuals)												
Please email any issu	es in this report	to:gifmis-rollout-doe@g	ov.in										
Financial Year :	2024-2025												
Controller:	[002] - WATER	RESOURCES					Module Type :	ALL					
Scheme Type :	Central Sector	Scheme					Scheme :	ALL					
AB:	ALL												
Controller	Name	Scheme Type	Budget Amount	No. of	No. of	No. of	Released To CNA	Releases %	Expenditure By	Released To Sub	Expenditure By	Expenditure	Total Cash Outflow
				Schemes	CNA	Sub		(w.r.t BE)	CNA	Agency	SubAB	HTSA	
						Agency			(Success)		(Success)	(Success)	
	Grand Total :		35,004,900,000.00	2	2	37	28,970,000,000.	00 82.76%	7,777,084,657.00	11,979,580,705.00	5,889,149,944.00	823,611,695.00	14,489,846,296.00
[002] - WATER RES	ER RESOURCES TOTAL [Ministry]: 35,004,900,000.00 2 2 37 28,970,000,000.00 82.76% 7,777,084,657.00 11,979,580,705.00 5,889,149,944.00 823,611,695.00 14,489,846,2						14,489,846,296.0						
		Central Sector Scheme	35,004,900,000.00	2	2	37	28,970,000,000.	00 82.76%	7,777,084,657.00	11,979,580,705.00	5,889,149,944.00	823,611,695.00	14,489,846,296.0

Figure 2: TSA 10 – Scheme Type Wise Status Summary Output Parameters

Report Parameter

S. No.	Output Parameter	Description
1	Controller	Name of the Ministry having ownership of the scheme
2	Module Type	CNA-M1/TSA pertaining to Treasury Single Account
3	Scheme Type	Type of Schemes - Centrally Sponsored/Central Sector Scheme/ Establishment Scheme/ Other Expenditure Scheme
4	Scheme	All schemes included in respective Ministry in TSA/ TSA Hybrid
5	AB	Autonomous Body
6	Financial Year	The Financial Year for which information is sought.

S No.	Output Parameter	Description	
1	Controller Name	Name of the Ministry having ownership of the scheme	
2	Scheme Type.	Type of schemes- Centrally Sponsored/Central Sector Scheme/ Establishment Scheme/ Other Expenditure Scheme	
3	Budget Amount	Total budget amount allocated to type of schemes cumulatively	
4	No. of Scheme	No. of Schemes pertaining to respective Ministry	
5	No. of CNA	Total no. of CNAs related to respective type of scheme cumulatively	
6	No. of Sub Agency	Total no. of Sub -Agency related to schemes cumulatively	
7	Released to CNA	Funds provided to the Autonomous Body	

8	Releases % (w.r.t. BE)	Percentage of funds released to AB/ Sub AB w.r.t Budget Estimate.
9	Expenditure by CNA	Expenditure performed by Autonomous Body
10	110100000000	Funds sanctioned/provisioned to the Sub-Autonomous Body by Autonomous Body
11	Expenditure by Sub AB (Approved Expenditure)	Expenditure done by the Sub-Autonomous Body
12	Total Cash Outflow	Total Expenditure done by AB and Sub AB (Column 9+ Column 11)

Drill 1.1 - Screen Output

After clicking on the hyperlink of Column 4 (Number of Schemes) following data elements will be showcased:

CNA-M1- Central Sector Scheme Status Summary Report (Figures in Actuals)											
Please email any issues in	this report to : gifmis-rollo	ut-doe@gov.ii	n								
Financial Year :		2024-2025				Scheme Type :		Central	Sector Scheme		
Controller:		[002] - WAT	ER RESOURCES			AB:		ALL			
Ministry	Scheme		Account Number	Agency Type	Agency Type Agency Name		Released AB	Expenditure AB	Released SubAB	Expenditure SubAB	Balance AB/subAB
	Grand Total: 28,772,117,000.00 7,613,429,347.00 10,861,803,373.00 6,368,753,305.00 14,789,934,348.0							14,789,934,348.00			
[002] - WATER RESOURCES	[1173] - River Basin M	lanagement	XXXXXX1002	AB	AB [nwda123] - national water development agency		772,117,000.00	101,864,600.00	540,012,000.00	0.00	130,240,400.00
			XXXXXX1041	SubAB	Subab [nwda123] - EXECUTIVE I INVESTIGATION DIVISION VADODARA		0.00	0.00	195,000.00	92,591.00	102,409.00
			XXXXXX1042	SubAB	1	cutive Engineer, vision, NWDA, Valsad	0.00	0.00	1,140,000.00	951,014.00	188,986.00
			XXXXXX1043	SubAB	SubAB [nwda123] - Executiv Investigation division		0.00	0.00	18,125,000.00	15,814,197.00	2,310,803.00
			XXXXXX1044	SubAB	1	cutive Engineer, vision, NWDA, Patna	0.00	0.00	7,420,000.00	5,504,224.00	1,915,776.00

Figure 3: HTSA 01 – Drill 1.1 - Scheme Type Wise Status Summary Output Parameters

Report Parameter

S. No.	Output Parameter	Description
1	Controller	Name of the Ministry having ownership of the scheme
2	Financial Year	The Financial Year for which information is sought.
3	Scheme Type	Type of Schemes - Centrally Sponsored/Central Sector Scheme/ Establishment Scheme/ Other Expenditure Scheme
4	AB	Autonomous Body

Column No.	Output Parameters	Description
1	Ministry	Name of the Ministry having ownership of the scheme
2	Scheme	All Scheme included in respective type of scheme.

3	Account Number	Account Number of the respective agency
4	Agency Type	Type of Agency -Sub AB/AB
5	Agency Name	Name of the Agencies and Agency codes
6	Released AB	Funds sanctioned/provisioned to the Autonomous Body by
		PD
7	Expenditure AB	Expenditure performed by Autonomous Body
8	Released Sub AB	Funds sanctioned/provisioned to the Sub-Autonomous Body
		by Autonomous Body
9	Expenditure Sub AB	Expenditure performed by Sub AB
10	Balance AB/Sub AB	Balance including both AB and Sub AB

Drill 1.2 - Screen Output

After clicking on the hyperlink of Column 3 (Budget) following data elements will be showcased:

Please email any	/ issues i	CNA-M1/TSA-10 n this report to : gifmis-rollout-do		eme	Wise	e St	atus Sum	nmary Rep		ures In Actuals
Financial Year :	inancial Year: 2024-2025 Controller: [002] - WATER RESOURCES									
Scheme Type: Central Sector Scheme				AB:		ALL				
Ministry		Scheme	Budg	et	Released	l AB	Expenditure AB	Released SubAB	Expenditure SubAB	Balance AB/SubAB
		Total :	3,	500.49	2,8	97.00	777.71	1,197.96	588.91	1,530.3
[002] - WATER [1173] - River Basin RESOURCES Management			154.79		97.00	12.49	79.75	79.75	33.2	
[002] - WATER [4066] - National Gang		[4066] - National Ganga Plan	3,	345.70	2,8	00.00	765.22	1,118.20	1,118.20	1,497.1
PFMS - TSA Central Scheme Status Summary Report Page No:1 / 1 24/02/25 12:19										

Figure 3: HTSA 01 – Drill 1.2 - Scheme Type Wise Status Summary Output Parameters

Report Parameter

S. No.	Output Parameter	Description
1	Controller	Name of the Ministry having ownership of the scheme
2	Financial Year	The Financial Year for which information is sought.
3	Scheme Type	Type of Schemes - Centrally Sponsored/Central Sector Scheme/ Establishment Scheme/ Other Expenditure Scheme
4	AB	Autonomous Body

Column	Output Parameters	Description
No.		

1	Ministry	Name of the Ministry having ownership of the scheme
2	Scheme	All Scheme included in respective type of scheme.
3	Budget	Total Budget Allocated scheme wuse
4	Released AB	Funds sanctioned/provisioned to the Autonomous Body by
		PD
5	Expenditure AB	Expenditure performed by Autonomous Body
6	Released Sub AB	Funds sanctioned/provisioned to the Sub-Autonomous Body
		by Autonomous Body
7	Expenditure Sub AB	Expenditure performed by Sub AB
8	Balance AB/Sub AB	Balance including both AB and Sub AB

Public Financial Management System

(PFMS)

Reports Manual

of

TSA Hybrid Module

February 2025

Table of Contents

1.	. Executive Summary	4
2.	. Abbreviations	5
3.	. Definitions	6
4.	. Introduction - TSA Hybrid Module	8
5.	. HTSA 01 - Agency Hierarchy Report	10
	Input Screen	10
	Output Screen	11
	Report Parameter	11
	Parameter Description	11
6.	. HTSA 02 - Track Your Claim Report	14
	Input Screen	14
	Output Screen.	15
	Report Parameter	15
	Parameter Description	15
7.	. HTSA 03 - Child Agency Wise Limit Vs Expenditure	18
	Input Screen	18
	Output Screen.	19
	Report Parameter	19
	Parameter Description	19
8.	. HTSA 04 - Status of Agency Registration Report	21
	Input Screen	21
	Output Screen.	22
	Report Parameter	22
	Parameter Description	22
9.	. HTSA 05 - Expenditure Detail Report	24
	Input Screen	24
	Output Screen	25
	Report Parameter	25
	Parameter Description	26
10	0. HTSA 06 - Transfer Detail Report	27
	Input Screen	27
	Output Screen	28
	Report Parameter	28

Parameter Description	29
11. HTSA 07 - DSC Batch Status Report	30
Input Screen	30
Output Screen	
Report Parameter	32
Parameter Description	
12. HTSA 09 - Agency Wise Month Wise Expenditure Report	32
Input Screen	32
Output Screen	35
Report Parameter	35
Parameter Description	36

1. Executive Summary

This report manual is designed to serve as a comprehensive guide for all stakeholders, including Program Directors (PD), Agency Admin, Data Approver (DA), and Data Operator (DO), involved with the TSA – Hybrid module. The primary objective of this document is to facilitate a clear understanding of the various reports available within the module and their practical applications for end users. By providing detailed insights into each report, this manual aims to enhance the efficiency and effectiveness of data management and decision-making processes.

The TSA – Hybrid module encompasses nine distinct reports, each tailored to meet specific informational needs and operational requirements. These reports include the Agency Hierarchy Report, Track Your Claim Report, Child Agency Wise Limit Vs Expenditure, Status of Agency Registration Report, Expenditure Detail Report, Transfer Detail Report, DSC Batch Status Report, and Agency Wise Month Wise Expenditure Report. Each report is meticulously designed to provide valuable data that supports various administrative and analytical functions, ensuring that stakeholders can access and utilize the information they need to perform their roles effectively.

In summary, this manual not only outlines the structure and content of each report but also highlights their utility in facilitating informed decision-making and efficient resource management. By leveraging the insights provided in these reports, stakeholders can achieve a higher level of operational excellence and contribute to the overall success of the TSA – Hybrid module. This document serves as an essential tool for maximizing the potential of the available data and ensuring that all users can navigate and interpret the reports with ease.

2. Abbreviations

Abbreviations			
PD	Programme Division		
DDO	Drawing and Disbursing officer		
SA	Savings Accounts		
TSA	Treasury Single Account		
Government SAs	Government Sub-Agencies		
IAs	Implementing Agencies		
AB	Autonomous Body		
CFI	Consolidated Fund of India		
CGA	Controller General of Accounts		
CNA	Central Nodal Agency		
DoE	Department of Expenditure		
DSC	Digital Signature Certificate		
GFR	General Financial Rules		
PAO	Pay & Accounts Officer		
PFMS	Public Finance Management System		
RBI	Reserve Bank of India		
ZBSA	Zero Balance Subsidiary Account		

3. Definitions

Definitions/Description			
Treasury Single Account (TSA)	Treasury Single Account System is to facilitate Just in Time		
	release of scheme funds to implementing agencies of various		
	Other Central Expenditure schemes (TSA-AB) and Central		
	Sector Schemes (CNA Model 1) vide DoE O.M dated		
	09.03.2022. All implementing agencies under TSA system, has		
	to open a TSA Assignment account in RBI		
Central Nodal Agency (CNA)	As per O.M dated 21.05.2024, for each Central Sector Scheme,		
	the concerned Ministry/Department will designate a Central		
	Nodal Agency. The Central Nodal agency as per DoE O.M		
	F.No. 3/(06)/PFMS/2023 dated 21.05.2024 may be an		
	Autonomous body/CPSE/State Agency for implementing the		
	same		
Funding Agency	Funding agencies are government agencies with RBI-TSA bank		
	Account. The funding agency can be at level 1 or at level 2 of		
	scheme hierarchy, as per the nature of scheme and nature of		
	Agencies implementing the scheme. Funding agencies disburse		
	funds to down below agencies Just-intime as and when demand		
	files are sent to Funding agency. Funding agencies should		
	adhere to timelines prescribed in O.M dated 21.05.2024		
Recipient Sub-Agency	Recipient sub-agencies may be Government agencies or Private		
	agencies. The private SAs at 2nd level and Government/Private		
	SAs at 3rd level will be referred as Recipient SAs. Each		
	Recipient SA will open a savings bank account in scheduled		
	Commercial bank.		
Zero Balance Subsidiary Account	t A Zero-Balance Subsidiary Account (ZBSA) is an account in		
	which a balance of zero is maintained by transferring funds to		
	and from a master account (Recipient Sub-agency bank		
	account). All the Sub-agencies below the Recipient Sub agency		
	will open a Zero balance subsidiary Account (ZBSA) in the		
	bank of Recipient Sub-agency.		

Holding Account	Holding account is opened for the purpose of payment of TDS,
	Income Tax and GST etc. All Implementing agencies of the
	scheme under Hybrid TSA shall open a Holding account in
	scheduled commercial bank, in addition to the scheme account
	of the Implementing Agency.

4. Introduction - TSA Hybrid

The Treasury Single Account (TSA) is a financial management system designed to consolidate government cash resources into a single account, thereby improving the efficiency and transparency of public financial management. This system allows all government revenues and expenditures to be processed through one primary account, typically held at the central bank, which helps minimize borrowing costs and enhances fiscal oversight. Following reports have been developed in PFMS for TSA module.

In (TSA), There is no provision for opening of RBI accounts by agencies beyond 02nd level, whereas many schemes have implementing agencies at 03rd level and beyond and therefore, the Ministries/ Departments are facing issues in smooth implementation of the schemes onboarded on TSA/CNA-M1. Further, RBI has also expressed inability for opening TSA Accounts beyond 02nd level as the number of implementing agencies is very large.

To overcome the issue mentioned above and enhancement in TSA for smooth implementation of the schemes with onboarding of 3rd level and further down the level agencies, Model-1A: Implementation through Hybrid Treasury Single account has been formulated in accordance with Ministry of Finance Department of Expenditure O.M. F. No. 3/(06)/PFMS/2023 dated 21st May, 2024. It solved the problem of parking of funds with third and below level agencies. Furthermore, the tracking of funds is possible at all levels of schemes.

List of TSA Hybrid Reports

Sr. No.	Report Number	Report Name	Description
1	TSA Hybrid 01	Agency Hierarchy Report	Description of Hierarchy wise no. of mapped agencies corresponding to each scheme.
2	TSA Hybrid 02	Track Your Claim Report	Claims can be tracked by using PFMS Txn. Id and selecting type of transaction
3	TSA Hybrid 03	Child Agency Wise Limit Vs Expenditure	Child agency-wise limit allocation and expenditure can be monitored using this report
4	TSA Hybrid 04	Status of Agency Registration Report	Agency registration status at various levels can be tracked from this report
5	TSA Hybrid 05	Expenditure Detail Report	Expenditure details can be monitored using this report

Sr. No.	Report Number	Report Name	Description
6	TSA Hybrid 06	Transfer Detail Report	It shows the transfer details of the scheme along with the assignment sanction and agency details
7	TSA Hybrid 07	DSC Batch Status Report	DSC batch status can be checked using this report
8	TSA Hybrid 09	Agency Wise Month Wise Expenditure Report	Agency wise month wise expenditure done by the agencies can be monitored using this report

5. HTSA 01 - Agency Hierarchy Report

This report provides a comprehensive overview of the hierarchical structure of various agencies operating under the TSA Hybrid module. It details the different levels within the hierarchy, offering insights into the organizational framework and the relationships between the agencies. This information is crucial for understanding the operational dynamics and governance within the TSA Hybrid module.

User will follow the path: **TSA Hybrid> HTSA 01 - Agency Hierarchy Report**. The report format and other details are given below:

S. No.	Parameter	Description
1.	Report Title	HTSA 01 - Agency Hierarchy Report
2	Intended Audience	Ministry / Department of Expenditure / Agency users
3.	Purpose/ Objective	To Show the Hierarchy Details of Agencies
4.	Selection Criteria	This report can be filtered by Financial Year, Controller Name, Grant,
		PAO, Scheme Type, Scheme Name, Hierarchy Level, Figures in.

Input Screen



Figure 5.1: HTSA – 01 – Agency Hierarchy Input Parameters

S. No.	Parameters	Description
1.	Financial Year	The Financial Year for which information is sought.
2.	Controller	Name of the Controller/Ministry having ownership of the scheme
3.	Grant	List of all Grants included in respective Ministry under TSA/TSA Hybrid
4.	PAO	Pay & Accounts Office for this scheme with PAO Code
5.	Scheme Type	Central Sector Scheme/ Establishment Scheme/ Other Expenditure Scheme
6.	Scheme Name	All schemes included in respective Scheme type of the concerned Ministry
7.	Hierarchy Level	List of the different hierarchy levels mapped under concerned scheme
8.	Figures In	Figures can be in Actuals, Thousands, Lakhs and Crores

-			HTSA-01 Agend	y Hierarchy Repo	ort			
Please email ar	ny issues in this repor	t to : gifmis-rollout-do	e@gov.in					
Ministry :		002 - WATER RESO	JRCES	Grant No. :		Department Rejuvenation	of Water Resources, Rive	r Development and
Scheme Type :		Central Sector Sche	eme	Scheme Name :	4066 - 1	National Gar	nga Plan	
PAO Name :		001793 - PAO(HQ),	New Delhi	Hierarchy Level Name	ALL			
Financial Year:		2024-2025		'				
S.No.	Ministry	PAO	Scheme Name	Hierarchy Level Name	Numbe Mapped A		Number of Hybrid Agency	Number of Allocated Agency
1	[002] - WATER RESOURCES	[001793] - PAO(HQ), New Delhi	[4066] -National Ganga Plan	State		35	1	4 13
2	[002] - WATER RESOURCES	[001793] - PAO(HQ), New Delhi	[4066] -National Ganga Plan	District		g		8 7
3	[002] - WATER RESOURCES	[001793] - PAO(HQ), New Delhi	[4066] -National Ganga Plan	Between		12		1 (
HTSA-01 Agency Hier	rarchy Report			Page No:1 / 1			•	12/02/25 11:36

Figure 5.2: HTSA 01 – Agency Hierarchy Output Parameters

Report Parameter

S. No.	Parameters	Description
1.	Ministry	Name of the Ministry having ownership of the scheme
2.	Grant No.	All Grants included in respective Ministry in TSA/TSA Hybrid
3.	Scheme Type	Central Sector Scheme/ Establishment Scheme/ Other Expenditure Scheme
4.	Scheme Name	All schemes included in respective Scheme type of the concerned Ministry
5.	PAO Name	Pay & Accounts Office for this scheme with PAO Code
6.	Hierarchy Level	List of the different hierarchy levels mapped under concerned scheme
7.	Financial Year	The Financial Year for which information is sought.

Column No.	Output Parameter	Description				
1.	Ministry	Name of the Ministry having ownership of the scheme				
2.	PAO	Pay & Accounts Office for this scheme with PAO Code				
3.	Scheme Name	All schemes included in the respective Scheme type of the concerned Ministry				
4.	Hierarchy Level Name	List of the different hierarchy levels mapped under the concerned scheme				
5.	Number of Manned Agencies	Count of the agencies mapped under the concerned scheme at respective hierarchy level				
6.	Number of Hybrid Agencies	Count of the hybrid agencies mapped under the concerned scheme at respective hierarchy level				
7.	Number of Allocated Agencies	Count of the total agencies marked under the concerned scheme at respective hierarchy level				

Drill 1- Screen Output

After clicking on the hyperlink of Column 5 (Number of Mapped Agencies) following data elements will be showcased:

			HTSA-01 A	gency Hierard	hy Re	port (Agency	Details	s)
Please er	mail any issues in this report	t to : gifmis	-rollout-doe@gov.in					
Ministry	:	002 - WATE	ER RESOURCES		Grant	No.:	١.	62] - Department of Water Resources, River evelopment and Ganga Rejuvenation
Scheme 1	Гуре:	Central Sec	ctor Scheme		Schen	ne Name :	[4	066] -National Ganga Plan
PAO Nan	ne :	001793 - P	AO(HQ), New Delhi		Hiera	rchy Level Name	St	ate
Financial	Year:	2024-2025	i		•		•	
S.No	Agency Name		State Name	Bank Name	IFSCCod	e Account Number	Account Ty	pe Mapped By
1	[BRPA00005260] - BIHAR ST GANGA RIVER CONSERVATION		BIHAR	RESERVE BANK OF INDIA		10672301003	TSA	[nmcg] - National Mission for Clean Ganga (NMCG)
	PROGRAMME MANAGMEN	T SOCIETY	BIHAR	UNION BANK OF INDIA	UBIN05529	968 529602010005783	3	[nmcg] - National Mission for Clean Ganga (NMCG)
			BIHAR	UNION BANK OF INDIA	UBIN05529	968 529602010007843	3	[nmcg] - National Mission for Clean Ganga (NMCG)
2	[BRPA00005595] - Haryali N Bihar	/lission	BIHAR	RESERVE BANK OF INDIA		10672301011	TSA	[nmcg] - National Mission for Clean Ganga (NMCG)
3	[CPRINDIA] - CENTRE FOR P	OLICY	DELHI	CANARA BANK	CNRB0000:	157 0157101031459		[nmcg] - National Mission for Clean Ganga (NMCG)
	RESEARCH		DELHI	CANARA BANK	CNRB0000	157 110217594650	TSA Hybrid	[nmcg] - National Mission for Clean Ganga (NMCG)
4	[CSE] - Centre for Science and Environment		DELHI	RESERVE BANK OF INDIA		10672301026	TSA	[nmcg] - National Mission for Clean Ganga (NMCG)
5	5 [DLED00000732] - Central Pollution Control Board (NGRBA)		DELHI	RESERVE BANK OF INDIA		10672301006	TSA	[nmcg] - National Mission for Clean Ganga (NMCG)
6	[DLIN00002490] - Delhi Jal I	Board-	DELHI	RESERVE BANK OF		10672301017	TSA	Inmcel - National Mission for Clean Ganea (NMCG)

Figure 5.3: HTSA 01 – Agency Hierarchy Drill 1 - Output Parameters

Drill 1 – Column Header Details

S. No.	Headers	Description
1.	Ministry	Name of the Ministry having ownership of the scheme
2.	Grant No.	All Grants included in respective Ministry in TSA/TSA Hybrid
3.	Scheme Type	Central Sector Scheme/ Establishment Scheme/ Other Expenditure Scheme
4.	Scheme Name	All schemes included in respective Scheme type of the concerned Ministry
5.	PAO Name	Pay & Accounts Office for this scheme with PAO Code
6.	Hierarchy Level	List of the different hierarchy levels mapped under concerned scheme - Center, State etc.
7.	Financial Year	The Financial Year for which information is sought.

Drill 1 – Output Description

S. No.	Output Parameters	Description
1.	Agency Name	Name of the Agencies and Agency codes
2	State Name	Name of the State against agency mapping is done
3	IBank Name	Name of the Bank where agency bank is having hybrid and holding accounts

4	IFSC	IFSC code of the concerned bank
5	Account Number	Account Number of the respective agency
6	Account Type	Type of the Account- TSA or Hybrid TSA
7	IIVIanned BV	Name and Code of the Agency who has mapped the agency in the hierarchy

6. HTSA 02 - Track Your Claim Report

This report provides detailed insights into the status and other relevant details of claims that are currently being processed. By focusing on these specific schemes, the report aims to offer a clear understanding of the operational progress and administrative details within the TSA Hybrid framework. Claims can be tracked by using the PFMS Transaction ID and selecting the type of transaction.

The user will follow the path: **TSA Hybrid> HTSA 02 - Track Your Claim Report**. The report format and other details are given below:

S. No	Parameter	Description
1.	Report Title	HTSA 02 - Track Your Claim Report
2	Intended Audience	Ministry / Department of Expenditure / Agency users
3.	Purpose/ Objective	To track the status of claims raised by child agencies
4.	Filters	This report can be filtered by Financial Year, Transaction
		Type, Transaction Id, Figures in.

Input Screen



Figure 6.1: HTSA – 02 – Track Your Claim Input Parameters

S. No	Headers	Description
1.	Financial Year	The Financial Year for which information is sought.
2.	Transaction Type	The Transaction Type (Debit/Credit) for which information is sought.
2	Tuongootion Id	Tuon so etion ID for which status is so well
3.	Transaction Id	Transaction ID for which status is sought
4.	Figures In	Figures can be in Actuals, Thousands, Lakhs and Crores

o arpar b																		
		ŀ	ITSA ()2 - 1	rack	your C	laim R	lepo	rt			Figu	es In Actuals					
Please email any is	sues in this report	<u>to:</u> gifmis-rollou	-doe@gov.ii	n]				
Financial <u>Year</u>		2025]				
PFMS Transaction	d ≟	H01250011070	7 (Debit)			Source	Agency :	JUTE		ICTS DE	EVELOPMENT A	ND EXPORT P	ROMOTION					
Ministry :		006-COMMER	ČE			PAO :		00699	53-CPA	O(Com	merce), New D	elhi]				
DEBIT DETAILS																		
Claim Status	DSC Status	DSC UserFice / DSC UserLa		C Date	Ack/	Nack Date	Nack Er	ror Reas	ion		(Not Payable fore) Date	Debi	Amount					
Approved	DieitalSienatoryla	St.	21-02-2	025	21-02-2	025 18:30:06	i				19-02-2025		940,95	3.00				
Debit Status	Debit Date	Debit	Failure Reas	ion		Transaction Count		Credit Iccess										
Success	21-02-2025 17:58:59					1		1			0	0						
Claim Transfer Det	alls																	
RBI	lleName.	RBI Sent Date	RBI ACK/NAC Date		nk NACK Reason		RBI DN/RN	Filenam	ie		RBI DN/RN Date	RBI Debit Amount	Debit Status	RBI Debit Fail Reason				
EPV8PFM50107069	901001202502210	003 21-02-2025 15:34:22	21-02-202 15:41:03			DNV6PFMS	0107069010	1012025	022100	03001	21-02-2025 15:44:00	940,953.00	S					
Assignment / Acco	unt Statement De	tails									***********							
Assignmen	nt Date	Assignment Sa	nction Num	ber				Fu	inding A	Agency	1							
14-02-2	025	K-11020/131/	2024-E&M0)A.		JUTE PR	DOUCTS DEV	/ELOPMI	ENT AN	ID EXP	ORT PROMOTIO	N COUNCIL]				
CREDIT DETAILS																		
S.No. Letter/Sanct Number	ion ControventCo	ds. Vendor	Name		Account mber	Credit Id	Credit Status	Credit Credit DN/RN File UTR No. Fallure Date Reason				Amount Debited from Assignmen						
														Total -	940,953.00			
1 HCP-2024-25	<u>xx xx</u> xx.xx e-a	JUTE PRODUC DEVELOPMENT PROMOTION	NT&EXPORT	1152020	00000577	H0125001107	710 Success	s 22- 028TSASUCPAY190220258 CBINN520250221892 02- 2025		232800	940,953.00							

Figure .6.2: HTSA 01 – Agency Hierarchy Output Parameters

Report Parameter

Column No.	Output Parameters	Description
1	Financial Year	The Financial Year for which information is sought.
2	PFMS Transaction Id	PFMS Transaction ID for which status is sought
3	Source Agency	Name of the Funding Agency
4	Ministry	Name of the Ministry having ownership of the scheme
5	PAO	Pay & Accounts Office for this scheme with PAO Code

Column No. Output Parameters Description		Description
		Debit Details
1	Claim Status	Status of the Claim Approved or Pending or Failed
2	DSC Status	Mode of Signature either through PPA or DSC

Column No.	Output Parameters	Description
3	DSC User First / DSC User	Who has applied DSC
	Last	
4	DSC Date	Date of the DSC
5	Ack/Nack Date	Date of Acknowledgment received from bank
6	Nack Error Reason	If the negative acknowledgment is received, then it shows the error reason as received from the bank
7	NPB (Not Payable Before) Date	The Date before that payment cannot be made (In case of Salary disbursement)
8	Debit Amount	The debit amount i.e. net amount of the voucher
9	Debit Status	Shows the Debit as Success/Failure/Pending. Pending shows that bank has not shared the updated status with PFMS.
10	Debit Date	Date on which amount is debited by the bank from CNA account
11	Total Transaction Count	Number of intended credit transactions
12	Credit Success	Count successful credit transactions
13	Credit Failed	Number of failed credit transactions
14	Credit Pending	Number of pending credit transactions
	Clain	n Transfer Details
1	RBI File Name	Name of the consolidated Claim Transfer file
2	RBI Sent Date	Date on which the consolidated file is sent to RBI
3	RBI ACK/NACK Date	Date of Acknowledgment received from RBI
4	Bank NACK Reason	If negative acknowledgment is received, then it shows the error reason as received from bank
5	RBI DN/RN Filename	Name of RBI Debit Notification/Return Notification file
6	RBI DN/RN Date	Date on which of Debit Notification/Return Notification received
7	RBI Debit Amount	The amount debited from RBI
8	Debit Status	Shows the Debit as Success/Failure/Pending. Pending shows that bank has not shared the updated status with PFMS.
9	RBI Debit Fail Reason	Cause of the failure of the Debit from RBI
	Assignment / A	Account Statement Details
1	Assignment Date	The date on which the Assignment issued
2	Assignment Sanction Number	Sanction Number against which assignment issued
3	Funding Agency	Name of Funding Agency who approves the claim transfer
		Credit Details
1	Letter/Sanction Number	Official Letter/ Order against which the total amount is sanctioned by the Authority for this Scheme
2	Component Code	Component Code of the Scheme
3	Vendor Name	Name of the Vendor to whom payment is being made
4	Vendor Account Number	Account Number of the vendor
5	Credit Id	System generated Credit transaction ID shared by bank is

Column No.	Output Parameters	Description				
		displayed				
6	Credit Status	Shows the Credit as Success/Failure/Pending. Pending shows that bank has not shared the updated status with PFMS.				
7	Credit Failure Reason	Reason of the failed transaction if credit is failed at the bank level				
8	Credit Date	Date on which amount is credited by the bank to vendor's account				
9	DN/RN File	Name of Debit Note/Return Note file				
10	UTR No.	Displays the UTR number generated by banks				
11	Amount Debited from Assignment	Displays the consolidated claim transfer amount				

7. HTSA 03 - Child Agency Wise Limit Vs Expenditure

This report includes a detailed comparison of the Child Agency Wise Limit versus Expenditure for each scheme, offering clear insights into the allocated limits and actual expenditures. This analysis aims to enhance transparency and facilitate better financial planning and management.

User will follow the path: TSA Hybrid> HTSA 03 - Child Agency Wise Limit Vs Expenditure. The report format and other details are given below:

Sr. No	Parameter	Description
1.	Report Title	HTSA 03 - Child Agency Wise Limit Vs Expenditure
2	Intended Audience	Ministry / Department of Expenditure / Agency users
3.	Purpose/ Objective	To track the Child Agency Wise Limit Vs Expenditure

Input Screen

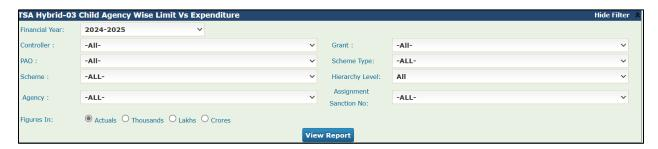


Figure 7.1: HTSA 03 - Child Agency Wise Limit Vs Expenditure Input Parameter Screen

S. No.	Input Parame	ers Description				
1	Financial Year	The Financial Year for which information is sought				
2	Controller	Name of the Controller/Ministry having ownership of the scheme				
3	Grant	List of all Grants included in respective Ministry under TSA/TSA Hybrid				
4	PAO	Pay & Accounts Office for this scheme with PAO Code				
5	Scheme Type	Central Sector Scheme				
6	Scheme	Scheme Name and Scheme ID				
7	Hierarchy Level	List of the different hierarchy levels mapped under concerned scheme - Center, State etc.				
8	Agency	Name of the Agency and its code				
9	Assignment Sanction No.	Sanction No. against which the Assignment is allotted.				

	HTSA-03 Child Agency Wise Limit Vs Expenditure Report																
	(Figures in Actuals)																
	Please email any issues in this report to: <u>qifmis-rollout-doe</u> @qov.in																
Control	ller:	123 - Ministry of	Textiles														
Grant I		ALL					Scheme Type :			ALL							
Schem		ALL					PAO:			ALL							
Hierard	chy Level :	ALL					Agency Name			ALL							
Financi	ial Year :	2024-2025					Assignment Sa	nction Number :		ALL							
From E	Date :	01-04-2024					To Date :			10-02-2025							
S.No.	Agency Name		Agency Account	Assignment Sanction	Total Drawing	Expenditure	Drawing Limit	Total Amount	Total Expe	nditure Incurre	(By self)	Total	Expenditure Inc	urred	Balance	Balance Child	Balance
			No.	Number	limit issued by	Limit (Amount	issued to Child	(Approved)				(1	by child agencie	s)	Expenditure	Limit	
					Parent Agency	kept for self	Agencies								Limit (for self)	(3-7-8)	(10+11)
						expenditure)									(2-4-5)		
					(1)	(2)	(3)	(4)+(5)+(6)	Success	Pending	Failed	Success	Pending	Failed (9)	(10)	(11)	(12)
				Grand Total :	3,879,350,380.00	2 042 726 516 00	0.00	1,213,006,970.00	(4)	(5)	(6)	(7)	(8)			0.00	***********
1	[RJBI00010955] - SURYODAY ART	TICANI	670405604485	C-12011/08(PC)/2023-	343.750.00	343.750.00	0.00	0.00	0.0		0.00	0.00	0.00	0.00	343.750.00		343,750.00
1 1	PRODUCER COMPANY LIMITED	IJAN		24-CC(NR)/F-EXH/GEN-2	343,730.00	343,730.00	0.00	0.00	0.0	0.00	0.00	0.00	0.00	0.00	343,730.00	0.00	343,730.00
2	[GJNV00003036] - AADIVASI CRA	FTS PRODUCER		C-13011/02(PC)/2023-	117,500,00	117,500,00	0.00	0.00	0.0	0.00	0.00	0.00	0.00	0.00	117,500,00	0.00	117,500,00
1 -	COMPANY LIMITED			24-CC(WR)/R-EDP/ST-7	,	,									,		,
3	[UPGN00011383] - DEVIPATAN H	ANDICRAFT	230605500274	C-14011/04(PC)/2023-	343,750.00	343,750.00	0.00	0.00	0.0	0.00	0.00	0.00	0.00	0.00	343,750.00	0.00	343,750.00
\Box	PRODUCER COMPANY LIMITED			24-CC(CR)/F/EXB/GEN-3													
4	[UPKU00013882] - KUSHINAGAR		320605003615	C-14011/05(PC)/2023-	250,000.00	250,000.00	0.00	0.00	0.0	0.00	0.00	0.00	0.00	0.00	250,000.00	0.00	250,000.00
			24-CC(CR)/R/TK/GEN-2	444 000 00	444 000 00	0.00	444 000 00	444 000 0		0.00	0.00	0.00	0.00	0.00	0.00	0.00	
	5 [UPMI00008/93] - Fleecy Handicrafts 081805005695 Producer Company Limited		C-14011/06(PC)/2023- 24-CC(CR)/R/CDAP/GEN-	111,000.00	111,000.00	0.00	111,000.00	111,000.0	0.00	0.00	0.00	0.00	0.00	0.00	0.00	0.00	
6	IUPMI000087931 - Fleecy Handii	crafts	081805005695	C-14011/06(PC)/2023-	111.000.00	111.000.00	0.00	111.000.00	111.000.0	0.00	0.00	0.00	0.00	0.00	0.00	0.00	0.00
	Producer Company Limited	au.u		24-CC(CR)/R/CDAP/GEN-	111,000.00	111,000.00	0.00	111,000.00	111,000.0	0.00	0.00	0.00	0.00	0.00	0.00	0.00	0.00
7	[UPMI00008793] - Fleecy Handie	crafts	081805005695	C-14011/06(PC)/2023-	93,968.00	93,968.00	0.00	93,968.00	93,968.0	0.00	0.00	0.00	0.00	0.00	0.00	0.00	0.00
1 1	Producer Company Limited																

Figure 7.2: HTSA 03 - Child Agency Wise Limit Vs Expenditure Output Parameters

Report Parameter

S. No.	Headers	Description
1.	Controller	Name of the Ministry having ownership of the scheme
2	Grant No.	List of all Grants included in respective Ministry under
		TSA/TSA Hybrid
3.	Scheme Type	Central Sector Scheme
4.	Scheme	All
5.	PAO	Pay & Accounts Office for this scheme with PAO Code
6.	Hierarchy Level	List of the different hierarchy levels mapped under concerned
		scheme - Center, State etc.
7.	Agency Name	Agency to which funds are allocated.
9.	Financial Year	The Financial Year for which information is sought.
10.	Assignment	Sanction No. against which Assignment is allotted.
	Sanction No.	
10.	From Date	Start Date of the report details
11.	To Date	Last Date of the report details

Column No.	Output Parameters	Description
A	Agency Name	Name of the Agency.

В	Agency Account No	Bank Account Number of Agency Mapped to Scheme.
С	Assignment Sanction Number	Assignment Sanction Order issued by the Authority for this Scheme
	Total Drawing Limit Issued by	Total Drawing Limit Issued to each Agency by its
(1)	Parent Agency	Parent Agency
(2)	Expenditure Limit (Amount kept for self-expenditure)	Drawing Limit Assigned by the Agency to itself for self-expenditure
(3)	Drawing Limit issued to Child Agencies	Drawing Limit Issued by each Agency for its Child Agency
(4) +(5) +(6)	Total Amount (Approved)	Funds sanctioned/provisioned to Self
(4)		Self-Expenditure done by the Agency Success
(5)	Total Expenditure Incurred (By self)	Self-Expenditure done by the Agency Pending
(6)	,	Self-Expenditure done by the Agency Failed
(7)		Expenditure done by the Child Agencies Success
(8)	Total Expenditure Incurred (by child agencies)	Expenditure done by the Child Agencies Pending
(9)		Expenditure done by the Child Agencies Failed
(10) = (2-4-5)		Limit Balance for Self-Expenditure available to the Agency
(11) = (3-7-8)	Balance Child Limit	Limit Balance for Expenditure available to the Child Agencies
(12) = (10+11)	Balance	Total Balance Available for both Agency and its Child Agencies.

8. HTSA 04 - Status of Agency Registration Report

This report shows the Status of Agency Registration details under Central Sector Schemes. The progress on the agency registration can be monitored using this report while migrating from Model 1 to Model 1A. This report is applicable only to the Schemes that are marked as Hybrid TSA under Model 1-A.

User will follow the path: **TSA Hybrid >TSA Hybrid 04 – Status of Agency Registration Report**. The report format and other details are given below:

S. No.	Parameter	Description
1.	Report Title	HTSA 04 – Status of Agency Registration Report
2	Intended Audience	Ministry / Department of Expenditure / Agency users
3.	Purpose/ Objective	To track the Status of Agency Registration Details
4.	Filters	This report can be filtered by Financial Year, Controller Name,
		Grant, PAO, Scheme Type, Scheme Name, Hierarchy Level, and
		Figures In.

Input Screen

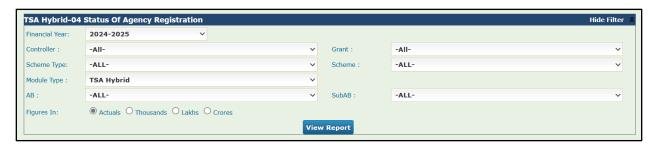


Figure 8.1: HTSA – 04 – Status of Agency Registration Input Parameters

S. No.	Headers	Description
1.	Financial Year	The Financial Year for which information is sought.
2.	Controller	Name of the Controller
3.	Grant	Name of the Department
4.	Scheme Type	Central Sector Scheme/ Establishment Scheme/ Other Expenditure Scheme
5.	Scheme Name	All schemes included in the respective Scheme type of the concerned Ministry
6.	Module Type	TSA Hybrid

S. No.	Headers	Description
7.	AB	Name of the Autonomous Body
8.	Sub-AB	Name of the Sub-Autonomous Body
9.	Figures In	Figures can be in Actuals, Thousands, Lakhs and Crores

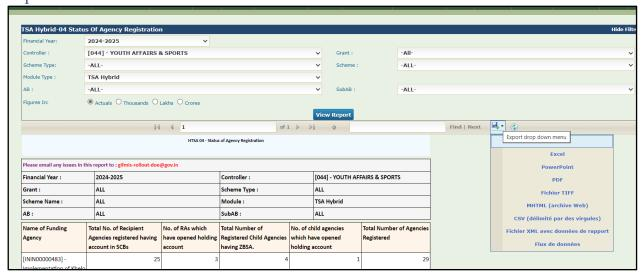


Figure 8.2: HTSA 04 – Status of Agency Registration Output Parameters

Report Parameter

S. No.	Headers	Description
1.	Financial Year	The Financial Year for which information is sought.
2.	Controller	Name of the Controller
3.	Grant	Name of the Department
4.	Scheme Type	Central Sector Scheme/ Establishment Scheme/ Other Expenditure Scheme
5.	Scheme Name	All schemes included in respective Scheme type of the concerned Ministry
6.	Module Type	TSA Hybrid
7.	AB	Name of the Autonomous Body
8.	Sub-AB	Name of the Sub - Autonomous Body

Column No.	Output Parameters	Description
l I	Name of Funding Agency Name	Name of the Funding Agency and its Code

2	Total Number of Agencies Registered under having account in SCBs	Number of Agencies Registered under having account in SCBs
3	No. of RAs which have opened holding account	Number of Recipient Agencies having account in SCBs
4	ik egistered linder naving	Number of Child Agencies Registered under RAs having ZBSA account
5	Number of Child Agencies which have opened Holding account	Child Agencies which have opened Holding account
6	Total Number of Agencies Registered	Total No. of Registered Agencies

9. HTSA 05 - Expenditure Detail Report

This report is applicable only for the Schemes which are marked as Hybrid TSA under Model 1-A. It shows the details of the amount of expenditure done by Agencies along with the details related to Claim approval, status, transaction id, voucher number and sanction number.

User will follow the path: **TSA Hybrid > TSA Hybrid 05 – Expenditure Detail Report**. The report format and other details are given below:

S. No.	Parameter	Description
1.	Report Title	HTSA 05 – Expenditure Detail Report
2	Intended Audience	Ministry / Department of Expenditure / Agency users
3.	Purpose/ Objective	To track the details of expenditure done by Hybrid Agencies
4.	Filters	This report can be filtered by Financial Year, Controller Name, Grant, PAO, Scheme Type, Scheme Name, Hierarchy Level, Figures in.

Input Screen



Figure 9.1: HTSA – 05 – Expenditure Detail Report Input Parameters

S. No.	Parameters	Description
1.	Financial Year	The Financial Year for which information is sought.
2.	Controller	Name of the Controller
3.	Grant	Name of the Department
4.	PAO	Pay & Accounts Office for this scheme with PAO Code
5.	DDO	Drawing & Disbursing Office for this scheme with DDO Code
6.	Scheme Type	Central Sector Scheme/ Establishment Scheme/ Other Expenditure Scheme

S. No.	Parameters	Description
7.	Scheme Name	All schemes included in the respective Scheme type of the concerned
		Ministry
8.	File Status	Status of the File
9.	From Date	Start Date of the report details
10.	To Date	Last Date of the report details
11.	Figures In	Figures can be in Actuals, Thousands, Lakhs and Crores

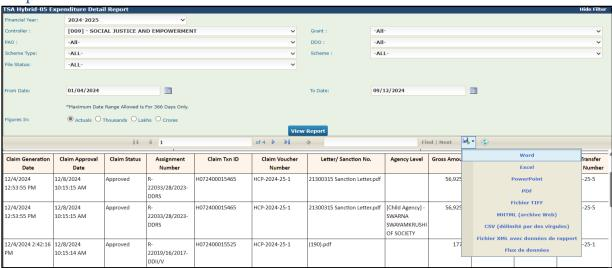


Figure 9.2: HTSA 05 – Agency Hierarchy Output Parameters

Report Parameter

S. No.	Parameters	Description
1.	Financial	The Financial Year for which information is sought.
	Year	
2.	Controller	Name of the Controller
3.	Grant	Name of the Department
4.	PAO	Pay & Accounts Office for this scheme with PAO Code
5.	DDO	Drawing & Disbursing Office for this scheme with DDO Code
6.	Scheme Type	Central Sector Scheme/ Establishment Scheme/ Other Expenditure Scheme
7.	Scheme	All schemes included in the respective Scheme type of the concerned Ministry
	Name	

S. No.	Parameters	Description
8.	File Status	Status of the File
9.	From Date	Start Date of the report details
10.	To Date	Last Date of the report details
11.	Figures In	Figures can be in Actuals, Thousands, Lakhs and Crores

S. No.	Parameters	Description
1.	Claim Generation Date	Date of Claim Generation
2	Claim Approval Date	Date of Claim Approval
3.	Claim Status	Shows the status of the Claim
4.	Assignment Number	Shows the Assignment Sanction Order
5.	Claim Transaction Id	System-generated Claim transaction ID
6.	Claim Voucher Number	System-Generated Voucher Number of the Claim
7.	Letter/Sanction No.	Shows the Letter/Sanction Number
9.	Agency Level	Level of the Agency
10.	Gross Amount	

10. HTSA 06 - Transfer Detail Report

This report provides a comprehensive overview of the assignment transfer details, categorized by Scheme, Agency, and Sub-agency. It outlines the specifics of each assignment, including the sanction number, assignment limit, and PFMS transaction ID. Additionally, the report includes detailed information about the agencies involved and the limits transferred, ensuring a clear and thorough understanding of the assignment process.

User will follow the path: **TSA Hybrid >TSA Hybrid HTSA - 06 - Transfer Detail Report**. The report format and other details are given below:

S. No.	Parameter	Description
1.	Report Title	HTSA - 06 - Transfer Detail Report
2	Intended Audience	Ministry / Department of Expenditure / Agency users
3.	Purpose/ Objective	To track the transfer of assignment out of total assignment issued by PD
4.	Filters	This report can be filtered by Financial Year, Controller Name, PAO, DDO, Scheme Name, AB, Sub-AB, From Date, To Date, Figures in.

Input Screen



Figure 10.1: HTSA 06 – Transfer Detail Report Input Parameters

S. No.	Parameters	Description
1.	Financial Year	The Financial Year for which information is sought.
2.	Controller	Name of the Controller/Ministry having ownership of the scheme
3.	PAO	Pay & Accounts Office for this scheme with PAO Code
4.	DDO	Drawing and Disbursing Officer under this scheme

S. No.	Parameters	Description
4.	Scheme	All schemes included in the respective Scheme type of the concerned Ministry
5.	AB	Name of the Autonomous Body
6.	Sub-AB	Name of the Sub-Autonomous Body
7.	From Date	Start Date of the report details
8.	To Date	Last Date of the report details
9.	Figures In	Figures can be in Actuals, Thousands, Lakhs and Crores

				н	ITSA-06 Trai	nsfer Detail Repo	ort				
Please email any issues in this	report to : gifm	mis.rollout-c	doe@gov.in								
Financial Year :	2024	4-2025									
Ministry :	022	-LAW &.	JUSTICE			Scheme :		ALL			
PAO:	ALL					DDO:		ALL			
AB:	ALL					SubAB		ALL			
From Date:	01-0	04-2024				To Date:		13-02	2-2025		
Assignment Sanction No.	Assignment	t Limit	Letter/ Sanction No.	Date of Transaction	Transac	1S Debit tion Id (PPA No.)	Agency C	ode	Agency Description	Agency Account Number	Assignment Limit Transferred
						,				Grand Total :	318,579,252.00
G/2/2024-										Total :	48,655,552.00
25/NALSA/LADCS/2001 dated 10.10.2024	1,287,466,	,784.00	DLSA-2596/2024	24-10-2024	H0724	00008856	MHBI0001	4557	District Legal Services Authority, Beed	43445504730	34,826.00
			288	24-10-2024	H0724	00008891	MHGA0000	07766	District Legal Services Authority,Gadchiroli	43429857903	70,000.00
			(2) 288	24-10-2024	H0724	00008893	MHGA0000	07766	District Legal Services Authority,Gadchiroli	43429857903	50,000.00
			(3)-288	24-10-2024	H0724	00008895	MHGA0000	07766	District Legal Services Authority,Gadchiroli	43429857903	30,000.00
			(4) 288	24-10-2024	H0724	00008897	MHGA0000	07766	District Legal Services	43429857903	27.097.00

Figure 10.2: HTSA 06 – Transfer Detail Report Output Parameters

Report Parameter

S. No.	Parameters Description	
1.	Financial Year	The Financial Year for which information is sought.
2.	Controller	Name of the Controller/Ministry having ownership of the scheme
3.	PAO	Pay & Accounts Office for this scheme with PAO Code
4.	DDO	Drawing and Disbursing Officer under this scheme
4.	Scheme	All schemes included in respective Scheme type of the concerned Ministry
5.	AB	Name of the Autonomous Body
6.	Sub-AB	Name of the Sub - Autonomous Body
7.	From Date	Start Date of the report details
8.	To Date	Last Date of the report details

S. No.	Parameters	Description
9.	Figures In	Figures can be in Actuals, Thousands, Lakhs and Crores

Column No.	Output Parameters	Description
1	Assignment Sanction No.	Official Assignment Sanction Letter/ Order Designating the total amount sanctioned by the Authority for this Scheme
2	Assignment Limit	Limit associated with the Assignment issued
3	Letter Sanction No.	Official Letter/ Order Designating total amount sanctioned by the Authority for this Scheme
4	Date of Transaction	Date on which Transaction is issued
5		Unique Identifier in the System for each Assignment set based on the Sanction
6	Agency Code	Unique agency code of the agency as per PFMS
7	Agency Description	Name of the Agency
8	Agency Account NO	Account No of the Agency
9	Assignment Limit Transferred	Assignment limit which is transferred to Sub AB/ AB out of total assignment received.

11. HTSA 07 - DSC Batch Status Report

DSC are the digital equivalent (that is electronic format) of physical or paper certificates. DSC is required after processing expenditure file and before forwarding the file to next level. Thus, this report shows the DSC (Digital Signature Certificate) status w.r.t. every batch created for signature at Funding agency. While observing the DSC, the status can be seen as XML Batch Generated (Batch Created; Not signed)/ Digital Signatory Last (Batch Created; Signed). The applicable only for the Schemes which are marked as TSA under Model 1. The report format and other details are given in below sections.

User will follow the path: **TSA Hybrid > HTSA - 07 - DSC Batch Status Report**. The report format and other details are given below:

S. No.	Parameter	Description
1.	Report Title	HTSA - 07 - DSC Batch Status Report
2	Intended Audience	Ministry / Department of Expenditure / Agency users
3.	Purpose/ Objective	To track the DSC Batch Status of the claim transfer
4.	Filters	This report can be filtered by Financial Year, Controller Name,
		PAO, DDO, Scheme Name, AB, Sub-AB, From Date, To Date,
		Figures in.

Input Screen



Figure 11.1: HTSA 07 – DSC Batch Status Report Input Parameters

S. No.	Headers	Description
1.	Financial Year	The Financial Year for which information is sought.
2.	Controller	Name of the Controller/Ministry having ownership of the scheme
3.	PAO	Pay & Accounts Office for this scheme with PAO Code
4.	DDO	Drawing and Disbursing Officer under this scheme
4.	Scheme Name	All schemes included in respective Scheme type of the concerned
		Ministry
5.	AB	Name of the Autonomous Body
6.	Sub-AB	Name of the Sub - Autonomous Body
7.	From Date	Start Date of the report details
8.	To Date	Last Date of the report details
9.	Figures In	Figures can be in Actuals, Thousands, Lakhs and Crores

	HTSA-07 DSC Batch Status Report							
Please email any issues in this report to: gifmis.rollout-doe@gov.in								
Ministry	<i>ı</i> :	022 - LAW & JUSTICE	Scheme			!	ALL	
PAO:		ALL			DDO:		ALL	
AB:		ALL			SubAB :		ALL	
Financia	l Year :	2024-2025						
From Da	ite:	01-04-2024			To Date		13-02-2025	
S.No.	Batch No	Created On	Number of Files	Amount Batch		Status	Reason of Rejection	
1	T1095249	24-Oct-2024 16:46:03	1	275,710.00 Digita		DigitalSig	natoryLast	
2	T1097048	25-Oct-2024 15:29:57	1	2,292,608.00		DigitalSignatoryLast		
3	T1097095	25-Oct-2024 15:37:52	1	71	,500.00	DigitalSig	natoryLast	
4	T1098880	26-Oct-2024 16:08:49	3	2,048	3,698.00	DigitalSig	natoryLast	
5	T1099578	28-Oct-2024 12:12:26	1	3,746	,934.00	DigitalSig	natoryLast	
6	T1100202	28-Oct-2024 15:26:07	1	4,776	,210.00	DigitalSig	natoryLast	
7	T1103580	29-Oct-2024 15:23:14	2	4,095	,414.00	DigitalSig	natoryLast	
8	T1109986	01-Nov-2024 12:03:48	1	500,000.00		DigitalSignatoryLast		
9	T1111179	04-Nov-2024 12:41:16	1	299,838.00		DigitalSig	natoryLast	
10	T1113029	05-Nov-2024 14:49:38	1	550,667.00		DigitalSig	natoryLast	
11	T1113163	05-Nov-2024 15:30:33	1	1,117	,824.00	DigitalSig	natoryLast	

Figure 11.2: HTSA 07 – DSC Batch Status Report Output Parameters

Report Parameter

S. No.	Headers	Description
1.	Financial Year	The Financial Year for which information is sought.
2.	Controller	Name of the Controller/Ministry having ownership of the scheme
3.	PAO	Pay & Accounts Office for this scheme with PAO Code
4.	DDO	Drawing and Disbursing Officer under this scheme
4.	Scheme Name	All schemes included in respective Scheme type of the concerned
		Ministry
5.	AB	Name of the Autonomous Body
6.	Sub-AB	Name of the Sub - Autonomous Body
7.	From Date	Start Date of the report details
8.	To Date	Last Date of the report details

Column No.	Output Parameters	Description
1	Batch No.	Batch Number generated by the PFMS System
2	Created On	Date of the creation of Batch in the PFMS by User
3	Number of Files	Contains no. of transaction files in a respective batch
4	Amount	Total amount of files contained in a single batch
5	Batch Status	Status of the batch- DSC Batch Generated/ Digital Signatory last
6	Reason of Rejection	Reason for Rejection given by the Agency in case the Batch is rejected

12. HTSA 09 - Agency Wise Month Wise Expenditure Report

This report provides comprehensive insights into financial activities, this report detailed out the month-wise expenditures incurred by the TSA Hybrid and its associated child agencies. By offering a breakdown of expenses across various dimensions such as fiscal year (FY), controller, grant, scheme, and agency, the report ensures a thorough understanding of the financial landscape. This structured approach allows stakeholders to analyze and interpret the data effectively, facilitating informed decision-making and enhanced financial oversight.

User will follow the path: TSA Hybrid > HTSA - 09 - Agency Wise Month Wise Expenditure Report.

The report format and other details are given below:

S. No.	Parameter	Description
1.	Report Title	HTSA - 09 - Agency Wise Month Wise Expenditure Report
2	Intended Audience	Ministry / Department of Expenditure / Agency users
3.	Purpose/ Objective	To Show Month Wise Expenditure details of the agencies
4.	Filters	This report can be filtered by Financial Year, Controller Name, Grant,
		Scheme Type, Scheme Name, CAN Agency, Transaction Type, From
		Month, To Month, Figures in.

Input Screen



Figure 12.1: HTSA 09 – Agency wise Month wise Output Parameters

S. No.	Parameters	Description
1.	Financial Year	The Financial Year for which information is sought.
2.	Grant	All Grants included in respective Ministry in TSA/TSA Hybrid
3.	Scheme Type	Central Sector Scheme/ Establishment Scheme/ Other Expenditure Scheme
4.	Scheme Name	All schemes included in respective Scheme type of the concerned Ministry
5.	CNA Agency	List of CNA level Agencies
6.	Transaction Type	The Transaction Type for which information is sought

S. No.	Parameters	Description		
7.	From Month	Month from which information is sought		
8.	To Month	Month to which information is sought		
9.	Figures In	Figures can be in Actuals, Thousands, Lakhs and Crores		

utput Screen								
HTSA 09 - Agency wise Month wise Expenditure								
Please email any issues in this	report to : gifmis-rollou	ıt-doe@gov.in						
Financial Year:								
Controller:			Grant :		ALL			
Scheme Type:	ALL		Scheme: ALL		ALL			
CNA Agency Name :	ALL		Transaction Type: ALL		ALL	L		
From Month:	April		To Month: Ma		March	larch		
Agency Name		Unique Code	Agency type	Agency Level		Transaction Month	Expenditure	
			•			Grand Total :	24,794,036.00	
Agricultural Education Division		DLIN00000307	CNA Agency State			Total :	100.00	
						October	100.00	
INDIAN INSTITUTE OF SOIL SCIENCE (INDIAN COUNCIL OF AGRICULTURAL RESEARCH)		IISSBHOPAL	CNA Agency St			Total :	24,793,936.00	
						October	20,102,609.00	
						December	4,691,327.00	
HTSA 09 - Agency wise Month wise Expenditure Page No:1 / 1 13/02/25 14:14								

Figure 12.2: HTSA 09 – Agency wise Month wise Output Parameters

Report Parameter

S. No.	Parameters	Description
1.	Financial Year	The Financial Year for which information is sought.
2.	Grant	All Grants included in respective Ministry in TSA/TSA Hybrid
3.	Scheme Type	Central Sector Scheme/ Establishment Scheme/ Other Expenditure Scheme
4.	Scheme Name	All schemes included in respective Scheme type of the concerned Ministry
5.	CNA Agency	List of CNA level Agencies
6.	Transaction Type	The Transaction Type for which information is sought
7.	From Month	Month from which information is sought
8.	To Month	Month to which information is sought

Column No.	Output Parameters	Description
1	Agency Name	Name of the Agency
2	Unique Code	Unique Code of the Agency
3	Agency Type	Type of Agency
4	Agency Level	Level of Agency
5	Transaction Month	The Month for which transaction details are sought
6	Expenditure	Expenditure made by agency during that transaction month